MCB-ARIF HABIB SAVINGS AND INVESTMENTS LIMITED RISK PROFILE OF COLLECTIVE INVESTMENT SCHEMES/ADMINISTRATIVE PLANS

Name of Collective Investment Scheme	Category of Collective Investment Scheme	Risk Profile	Risk of Principal Erosion	
CONVENTIONAL		<u> </u>		
MCB Cash Management Optimizer	Money Market	Very Low	Principal at very low risk	
Pakistan Cash Management Fund	Money Market	Very Low	Principal at very low risk	
MCB-DCF Income Fund	Income	Medium	Principal at medium risk	
Pakistan Income Fund	Income	Medium	Principal at medium risk	
MCB Pakistan Sovereign Fund	Income	Medium	Principal at medium risk	
Pakistan Income Enhancement Fund	Aggressive Fixed Income	Medium	Principal at medium risk	
MCB Pakistan Asset Allocation Fund	Asset Allocation	High	Principal at high risk	
Pakistan Capital Market Fund	Balanced	High	Principal at high risk	
MCB Pakistan Stock Market Fund	Equity	High	Principal at high risk	
SHARIAH COMPLIANT		•		
Alhamra Islamic Income Fund	Shariah Compliant Islamic Income	Medium	Principal at medium risk	
Alhamra Daily Dividend Fund	Shariah Compliant Islamic Income	Medium	Principal at medium risk	
Alhamra Islamic Money Market Fund [Formerly: MCB Pakistan Frequent Payout Fund]	Shariah Compliant Money Market	Very Low	Principal at very low risk	
Alhamra Islamic Asset Allocation Fund	Shariah Compliant Islamic Asset Allocation	High	Principal at high risk	
Alhamra Islamic Active Allocation Plan - I	Shariah Compliant Islamic Asset Allocation	High	Principal at high risk	
Alhamra Islamic Active Allocation Plan - II	Shariah Compliant Islamic Asset Allocation	High	Principal at high risk	
Alhamra Islamic Stock Fund	Shariah Compliant Islamic Equity	High	Principal at high risk	

Name of Administrative Plan	Risk Profile	Risk of Principal Erosion	
CONVENTIONAL			
Gulluck Plan (MCB-PSM)	High	Principal at high risk	
MCB-PSM Savings Plan	High	Principal at high risk	
Balanced Savings Plan	High	Principal at high risk	
Pension Builder Plan	High	Principal at high risk	
Smart Trader	High	Principal at high risk	
Balanced Portfolio	High	Principal at high risk	
Dynamic Income Provider	High	Principal at high risk	
PIF Savings Plan	Medium	Principal at medium risk	
Smart Portfolio	Medium	Principal at medium risk	
Monthly Income Plan	Medium	Principal at medium risk	
SHARIAH COMPLIANT			
Gulluck Plan (ALHISF)	High	Principal at high risk	
Hajj Saver Account (ALHAA)	High	Principal at high risk	



Economy Reveiw & Outlook

The second wave of Covid 19 has started to emerge as new infections continue to rise, putting a halt to the momentum gained after the first wave was over. Government has resorted to soft lockdowns, however, it has made it clear that in no way businesses will be completely shut off. Nevertheless, the overall business sentiments still remain positive as economy has remained resilient and industries continue to witness growth.

Large Scale Manufacturing (LSM) grew by 7.7% during the month of September, taking the cumulative increase for the 10 to 4.8% YoY. The push to LSM was provided mainly by Food & Beverages, Pharmaceuticals, Paper & Board, and Non-Metallic Mineral Products, which grew by 13.0%, 13.4%, 10.3% and 22.1% respectively during the quarter.

The headline CPI inflation clocked in at 8.4% YoY during November 2020, while it inched up by 0.8% on MoM basis. Food prices continued to soar as they increased by 1.5% MoM. Overall, CPI has averaged 8.8% during the first 5 months of YY21. As of late, food prices have starde to subside as new crop along with imports have reduced the prices of some staple food items. For the full fiscal year, we expect CPI to average 9.2%, slightly higher than central bank estimate of 7-0%.

Balance of Payment continued to show improvement as current account posted another surplus amounting to USD 382 million in Oct '20, taking the cumulative surplus for the 4MFY21 to USD 1,160 million. Major contribution to surplus was again provided by remittances which grew by 14% YOY to USD 2.3 billion. Foreign exchange reserves of central bank saw a massive improvement during the month of November to a 35 month high of USD 13.4 billion. PKR witnessed further appreciation as it reversed back below PKR 160 vs USD.

Central bank kept the policy rate at 7.0% in the monetary policy meeting held during the month. While the MPC committee foresees real interest rate to remain at a negative level on forward basis, it still thinks pressure on demand six are minimal and risk from second wave could generate downsid erisk. We think an ominal adjustment in policy rate is required down the road as the economy normalizes and vaccine rollout is successfully executed.

Money Market Reveiw & Outlook

The yield curve remained range bound during the month as spike in Covid related infections caused upside risk to remain capped. The yield Curve remained flattish throughout the month as the Monetary Policy expectation of the market became aligned.

State Bank of Pakistan conducted Treasury bill auction on November 18th, 2020. The auction had a total maturity of PKR 375 billion against a target of PKR 300 billion. Auction witnessed a total participation of PKR 527 billion of not of total participation bids worth, PKR 513 billion were received in 3 months 'enor, PKR 55 billion in 6 months, and PKR 8.5 billion in 12 months' tenor, PKR 58 billion in 2 months, and PKR 8.5 billion in 2 months are cut-off yield of 7.1525%, 7.1998%, and 7.2498% in 3 months, 6 months, and 12months tenor respectively.

Auction for fixed coupon PIBs was held on November 14th, 2020 with a total target of PKR 125 billion. Total participation of PKR 62 billion was witnessed in this auction out of which 3, 5, 10, 15 & 20-year tenor received bids worth PKR 9 billion, PKR 19 billion, PKR 19 billion, PKR 40 billion, PKR 40 billion & PKR 9 billion respectively. State bank of Pakistan accepted PKR 2.4 billion in 3 years, PKR 4 billion in 15 years, and 9.5 billion in 20 years at a Cut-off rate of 8.24%, 9.98%, and 10.5498% respectively. Bids for 5 and 10-year tenor were rejected.

Build-up in inflationary pressures coupled with positive external sector outlook and subdued growth environment has support SBP to keep rates on hold. However, the gradual build-up of inflation, should widen the negative real rate environment later in FY21 which possibly could also trigger rate hikes. However, this expectation will remain largely conditional on the pace of economic recovery from the COVID shock.

Equity Market Review & Outlook

The local equity bourse posted a 3.0% return during Nov'20, taking the cumulative 5MFY21 return to 19.3%. Two key events revived sentiments this month: Joe Biden's Presidential win in the US, and major headway in development of a COVID-19 vaccine with Pfizer/BioNTech's and Moderna announcing efficacy of 95%. While the infection spike had pushed investors lately to some nervousness, ruling out of nation-wide lockdown by FM Khan, triggered a rebound at the index. Foreigners continued on their selling course as they sold ~USD 49 million worth of equities over the period. On the local front, Individuals and Insurance Companies remained on the driving seat as they added USD 34 Mn and USD 13 Mn worth of equities respectively. Trading activity at the bourse declined compared to the previous month as the average volumes and value traded amounted to ~283 Mn shares (~30% MoM) / ~PRR 14 Bn (~26% MoM).

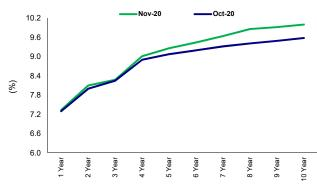
Oil & Gas Exploration, Commercial Banks and Tech Companies remained major outperformers during the month. Oil & Gas Exploration sector gained 11.9% during the month after a sharp rebound in international oil prices. Commercial Banks (up 5.2% MoM) continued to gain traction on attractive valuations along with much anticipated hike in interest rates. Tech companies saw a massive re-rating in their valuations as investor cherished the changing landscape of tech companies post Covid. On the flip side, Construction & Materials and Oil Marketing Companies remained major laggards during the month, witnessing a decline of 2.3% and 6.5% respectively.

From capital market perspective, recovery path seems most likely. Although, lately Covid curve has spiked lately which can create volatility, nevertheless it should remain short lived as development of successful vaccine keeps the economic outdook robust in the medium term. The valuations are still on the course to catch up with historical norms. Barring a disastrous second wave of the virus, we still think equities have a lot to offer to the investors. Market cap to GDP ratio is at ~17.9%, still at a discount of ~30% from its historical average. Smillarly, risk premiums are close to 3.2%, compared to historical average of 0.9% signifying decent upside for long term investors. We believe a micro view of sectors and stock will remain more important this year and investment selection should focus on companies which trade at a deep discount to their intrinsic value. Smillarly, focus should also revert back to companies that are expected to exhibit stellar earnings growth over the medium term.

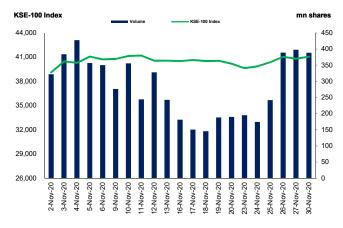
Discount Rate vs. CPI Inflation



Yield Curve



KSE-100 During November 2020





Alhamra Islamic Income Fund

November 30, 2020

NAV - PKR 104.6482



General Information

Fund Type

An Open End Scheme
Shariah Compliant (Islamic) Income Scheme
AM1 (AM One) by PACRA (06-0ct-20)
A-(f) by PACRA (19-0ct-20)
Medium (Principal at medium risk) Category Asset Manager Rating Stability Rating Risk Profile Launch Date 20-June-2011 Sved Mohammad Usama Ighal Fund Manager Trustee

Central Depository Company of Pakistan Limited Yousuf Adil, Chartered Accountants

Management Fee Upto 10% of Gross Earnings subject to minimum fee of 0.25% of

average daily Net Assets
[Actual rate of Management Fee:0.33%]
Class "A" Units:

Individual -----Corporate -------- Nil Class "B" Units ----- 0%
Bachat Units ----- Nil
Class "A" Units ----Class "B" Units:

Back end Load*

1.5% on redemption in the first (1st) year from the date of

investment
1.0% on redemption in the second (2nd) year from the date of

0.0% on redemption after completion of two (2) years from the

date of investment

Bachat Units: 3% if redeemed before completion of two years from the date of initial investment.

0% if redemption after completion of two years from the date

of initial investment Min. Subscription

Growth & Bachat Units ---- PKR 500 Income Units ---- PKR 100, Pakistan Stock Exchange

Listing

Benchmark

Six (6) months average deposits rates of three (3) A rated Scheduled Islamic Banks or Islamic windows of Conventional

Banks as selected by MUFAP

Pricing Mechanism Monday - Friday Mon-Thu (3:00 PM) Dealing Days Cut off Timing

Fri (4:00 PM)

*Subject to government levies

Fund Facts / Technical Information

NAV per Unit (PKR)	104.6482	
Net Assets (PKR M)	6,901	
Net Assets excluding Fund of Funds(PKR M)	6,536	
Weighted average time to maturity (Years)	2.7	
Sharpe Ratio	0.01	
Correlation***	4.14%	
Standard Deviation	0.09	
Total expense ratio with government levy** (Annualized)	0.95%	
Total expense ratio without government levy (Annualized)	0.76%	
**This includes 0.19% representing government levy, Sindh workers' welfare fund and SECP Fee.		
*** as against honobmark		

as against benchmark MTD YTD Selling and Marketing Expenses Charged to the Fund (PKR) 1.207.719 5 542 979

Top Sukuk Holding (% of Total Assets)

Meezan Bank Limited (09-Jan-20)	5.3%
International Brands Limited (15-Nov-17)	3.3%
Aspin Pharma (Private) Limited (30-Nov-17)	1.6%
Ghani Chemical Industries Limited (03-Feb-17)	0.6%

Members of the Investment Committee Muhammad Sagib Saleem Chief Executive Officer Mohammad Asim, CFA Asset Class Specialist - Equities Saad Ahmed Asset Class Specialist - Fixed Income Syed Mohammad Usama Iqbal Fund Manager - Fixed Income Funds

Awais Abdul Sattar, CFA

MCBAH Shariah Supervisory Board

Justice (Rtd.) Muhammad Taqi Usmani	Chairman
Dr. Muhammad Zubair Usmani	Member
Dr. Ejaz Ahmed Samdani	Member

Investment Objective

To generate risk adjusted returns by investing in short, medium and long-term Shariah Compliant Fixed Income instruments.

Manager's Comment

During the month, the fund generated an annualized return of 6.64% against its benchmark return of 3.43%. WAM of the fund was 2.7 years at month end.

Provision against Sindh Workers' Welfare Fund's liability

ALHIIF has maintained provisions against Sindh Workers' Welfare Fund's liability to the tune of Rs 19.81 million, if the same were not made the NAV per unit of ALHIIF would be higher by Rs 0.3003 and YTD return would be higher by 0.29%. For details investors are advised to read Note 8.1 of the latest Financial Statements for the quarter ended September 30, 2020 of ALHIIF.

Asset Allocation (%age of Total Assets)	Nov-20	Oct-20
Cash	56.1%	53.0%
Sukuks	10.8%	14.4%
Government Backed / Guaranteed Securities	14.4%	13.7%
GoP Ijara Sukuk	16.0%	15.9%
Shariah Compliant Commercial Papers	1.5%	1.4%
Others including Receivables	1.2%	1.6%

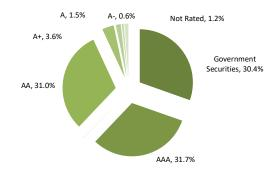
Note: Amount invested by Fund of funds is PKR 365 million (5.2% of Total Assets) as of November 30, 2020

Performance Information (%)	ALHIIF	Benchmark
Year to Date Return (Annualized)	6.57%	4.05%
Month to Date Return (Annualized)	6.64%	3.43%
180 Days Return (Annualized)	6.60%	4.33%
365 Days Return (Annualized)	9.27%	5.52%
Since inception (CAGR)	7.77%	5.58%
Average Annual Return (Geometric Mean)	7.63%	

Returns are computed on the basis of NAV to NAV with dividends reinvested

Annualized	2016	2017	2018	2019	2020
Benchmark (%)	4.42	3.31	2.44	3.70	6.35
ALHIIF(%)	5.05	6.49	4.96	8.24	11.63

Asset Quality (%age of Total Assets)



DISPUTE RESOLUTION/ COMPLAINTS HANDLING: tors may lodge their complaints to our Investor Services Department through any of the following options where our dedicated staff is available 24/7 to provide assistance: Call at (+92-21) 11 11 ISAVE (47283), Email at info@mcbah.com, Whatsapp us at +923004362224, Chat w

MUFAP's Recommended Format.

through our website www.mcbah.com or Submit through our Website https://www.mcbah.com/helpdesk/. In case your complaint has not been properly redressed by us, you may lodge your complaint with SECP at the link https://sdms.secp.gov.pk/. However, please note that SECP will

entertain only those complaints which were at first directly requested to be redressed by the Company and the Company has failed to redress the same. Further, the complaints that are not relevant to SECP's regulatory domain/competence shall not be entertained by the SECP



Alhamra Daily Dividend Fund

November 30, 2020

NAV - PKR 100.0000



General Information

Fund Type An Open End Scheme

Category Shariah Compliant (Islamic) Income Scheme
Asset Manager Rating AM1 (AM One) by PACRA (06-Oct-20)
Stability Rating AA-(f) by PACRA (19-Oct-20)
Risk Profile Medium (Principal at medium risk)

Launch Date 10-Apr-18
Fund Manager Saad Ahmed

Trustee Central Depository Company of Pakistan Limited

Auditor EY Ford Rhodes, Chartered Accountants

Management Fee** Upto 20% of the gross earnings subject to a minimum fee of 0.25%

of the average daily net assets [Actual rate of Management Fee: 0.25%]

Front end Load* Individuals -----1%

Corporate -----1%

Back end Load* Nil
Min. Subscription PKR 500

Listing Pakistan Stock Exchange

Benchmark Six (6) months of average deposit rates of three (3)

A rated Scheduled Islamic Banks or Islamic window of

Conventional Banks as selected by MUFAP

Pricing Mechanism Backward

Dealing Days Online Investment,Redemption & Conversion...Monday -

Sunday Investment, Redemption & Conversion through

Physical Form... Monday - Friday

Cut off Timing Online Investment, Redemption & Conversion...11:59:59 PM

Online Conversion of Backward Pricing Fund(s)..Mon-Thu (3:00 PM)

Fri (4:00 PM)

 $Investment, Redemption \ \& \ Conversion \ through \ Physical$

Form...Mon-Thu (3:00 PM) Fri (4:00 PM)

Leverage Nil
*Subject to government levies

Fund Facts / Technical Information	ALHDDF
NAV per Unit (PKR)	100
Net Assets (PKR M)	2,648
WeightedAverage time to maturiy (Days)	18
Total expense ratio with government levy** (Annualized)	0.72%
Total expense ratio without government levy (Annualized)	0.55%
**This includes 0.17% representing government levy. Sindh Workers' Welfare fund.	and SECP fee

Performance Information	ALHDDF	Benchmark
Year to Date Return	6.13%	4.05%
Month to Date Return	6.16%	3.43%
180 Days Return	6.32%	4.32%
365 Days Return	9.11%	5.51%
Since inception	9.00%	4.64%
Average Annual Return (Geometric Mean)	8.43%	

Returns are computed on the basis of NAV to NAV with dividends reinvested

MCBAH Shariah Supervisory Board

Justice (Rtd.) Muhammad Taqi Usmani	Chairman
Dr. Muhammad ∠ubair Usmani	Member
Dr. Ejaz Ahmed Samdani	Member

Investment Objective

The scheme is aimed at meeting investors' short to medium term investment requirements. The scheme seeks to provide investors' a daily dividend through investment in Shariah Compliant instruments

Provision against Sindh Workers' Welfare Fund's liability

ALHDDF has maintained provisions against Sindh Workers' Welfare Fund's liability to the tune of Rs 6.14 million, if the same were not made the NAV per unit of ALHDDF would be higher by Rs. 0.2317 and YTD return would be higher by 0.24%. For details investors are advised to read Note 9.1 of the latest Financial Statements for the quarter ended September 30, 2020 of ALHDDF.

Manager's Comment

During the month, the fund posted a return of 6.16% against its benchmark return of 3.43%. WAM of the fund was 18 days at month end.

Asset Allocation (%age of Total Assets)	Nov-20	Oct-20
Cash	79.7%	80.3%
Shariah Compliant Commercial Papers	14.7%	14.1%
Other including receivables	1.0%	1.2%
Shariah Compliant Bank Deposits	4.6%	4.4%

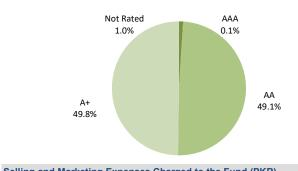
Members of the Investment Committee

Muhammad Saqib Saleem	Chief Executive Officer
Mohammad Asim, CFA	Asset Class Specialist - Equities
Saad Ahmed	Asset Class Specialist - Fixed Income
Syed Mohammad Usama Iqbal	Fund Manager Fixed Income Funds
Awais Abdul Sattar, CFA	Head of Research

	2018*	2019	2020
Benchmark (%)	2.36%	3.68%	6.33%
ALHDDF (%)	4.97%	8.29%	11.86%

^{*} From April 10, 2018 to June 30, 2018.

Asset Quality (%age of Total Assets)



Selling and Marketing Expenses Charged to the Fund (PKR)	
MTD	YTD
-	2,586,818

MUFAP's Recommended Format.

DISPUTE RESOLUTION/ COMPLAINTS HANDLING:

Performance data does not include the cost incurred directly by an investor in the form of sales loads etc

Investors may lodge their complaints to our Investor Services Department through any of the following options where our dedicated staff is available 24/7 to provide assistance: Call at (+92-21) 11 11 ISAVE (47283), Email at info@mcbah.com, Whatsapp us at +923004362224, Chat with us through our website www.mcbah.com/helpdesk/. in case your complaint has not been properly rederessed by us, you may lodge your complaint with SECP at the link https://soms.seep.gov.pk/. However, please note that SECP will entertain only those complaints which were at first directly requested to be rederessed by the Company has failed to deredress the same. Evidence of the company has failed to the professed by the SECP.

DISCLAIME

This publication is for informational purposes only and nothing herein should be construed as a solicitation, recommendation or an offer to buy or sell any fund. All investments in mutual funds are subject to market risks. The NAV based prices of units and any dividends/returns thereon are dependent on forces and factors affecting the financial markets. These may go up or down based on market conditions. Past performance is not necessarily indicative of future results.



Alhamra Islamic Money Market Fund

[Formerly: MCB Pakistan Frequent Payout Fund] November 30, 2020 NAV - PKR 99.5100



General Information

Fund Type An Open End Scheme

Category Shariah Compliant (Islamic) Money Market Scheme

Asset Manager Rating AM1 (AM One) by PACRA (06-Oct-20)
Stability Rating AA(f) by PACRA (06-Oct-20)
Risk Profile Very Low (Principal at Very Low risk)

Launch Date 16-Nov-15 (Refer Note -1)
Fund Manager Awais Abdul Sattar, CFA
Trustee MCB Financial Services Limited

Auditor KPMG Taseer Hadi & Co. Chartered Accountants

Management Fee** Upto 15% of the gross earning of the scheme, calculated on a daily basis.

[Actual rate of Management Fee:0.00%]

 Front end Load*
 Upto 1%

 Back end Load*
 Nil

 Min. Subscription
 PKR 500

Listing Pakistan Stock Exchange

Benchmark Three months average deposit rates of three (3) AA rated Islamic Banks or

Islamic windows of Conventional Banks as selected by MUFAP.

Pricing Mechanism Backward

Dealing Days Online Investment, Redemption & Conversion... Monday - Sunday

Investment, Redemption & Conversion through Physical Form... Monday - Friday

Cut off Timing Online Investment, Redemption & Conversion...11:59:59 PM

Online Conversion of Backward Pricing Fund(s)..Mon-Thu (3:00 PM) Fri (4:00 PM)

Investment, Redemption & Conversion through Physical

Form...Mon-Thu (3:00 PM) Fri (4:00 PM)

Leverage Ni

Note-1

MCB Pakistan Frequent Payout Fund (An Open-ended Asset Allocation Scheme) has been renamed as Alhamra Islamic Money Market Fund (An Openended Shariah Compliant Money Market Scheme) with effect from August 21, 2020 (Date of Conversion). In order to provide information to the Unit Holder fairly, this Fund Manager's Report is prepared from the Date of Conversion.

*Subject to government levies

Fund Facts / Technical Information	ALHMMF
NAV per Unit (PKR)	99.5100
Net Assets (PKR M)	2,825
Weighted average time to maturiy (Days)	13
Total expense ratio with government levy** (Annualized)	0.41%
Total expense ratio without government levy (Annualized)	0.29%
**This includes 0.12% representing government levy. Sindh Workers' Welfare fund and	SECP fee

Performance Information	ALHMMF	Benchmark
Year to Date Return	6.32%	3.76%
Month to Date Return	6.74%	3.51%
180 Days Return	NA	NA
365 Days Return	NA	NA
Since inception	6.32%	3.76%

Returns are computed on the basis of NAV to NAV with dividends reinvested

Returns are computed from the date of Conversion (August 21, 2020).

Investment Objective

The Objective of the Fund is to provide a reasonable rate of return with a maximum possible capital preservation by investing primarily in liquid Shariah Compliant money market securities

Provision against Sindh Workers' Welfare Fund's liability

ALHMMF has maintained provisions against Sindh Workers' Welfare Fund's liability to the tune of Rs 2.97 million, if the same were not made the NAV per unit of ALHMMF would be higher by Rs. 0.1047 and YTD return would be higher by 0.11%. For details investors are advised to read Note 10.1 of the latest Financial Statements for the quarter ended September 30, 2020 of ALHMMF.

Manager's Comment

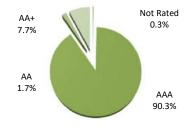
The fund posted a return of 6.74% against its benchmark return of 3.51%. WAM of the fund was 13 days at month end.

00.00/
98.0%
0.4%
1.6%
0.0%

Members of the Investment Committee

Muhammad Saqib Saleem	Chief Executive Officer
Mohammad Asim, CFA	Asset Class Specialist - Equities
Saad Ahmed	Asset Class Specialist - Fixed Income
Syed Mohammad Usama Iqbal	Fund Manager Fixed Income Funds
Awais Abdul Sattar CFA	Head of Research

Asset Quality (%age of Total Assets)



Selling and Marketing Expenses Charged to the Fund (PKR) MTD - 165,122

Top Sukuk Holding (%age of Total Assets)	
Hub Power Company Limited (16-Nov-20)	7.7%

MCBAH Shariah Supervisory Board

Justice (Rtd.) Muhammad Taqi Usmani Chairman

Dr. Muhammad Zubair Usmani Member
Dr. Ejaz Ahmed Samdani Member

DISPUTE RESOLUTION/ COMPLAINTS HANDLING:

MUFAP's Recommended Format.

Investors may lodge their complaints to our Investor Services Department through any of the following options where our dedicated staff is available 24/7 to provide assistance: Call at (+92-21) 11 11SAVE (47283), Email at info@mcbah.com, Whatsapp us at +923004362224, Chat with us through our website www.mcbah.com or Submit through our Website https://www.mcbah.com/belgdesk/. In case your complaint has not been properly redressed by us, you may lodge your complaint this ECP at the link https://sdms.seep.gov.pk/. However, please note that SECP will entertain only those complaints which were at first directly requisited to be redressed by the Company and the Company has failed to redress the same. Further, the complaints that are not relevant to SECP's regulatory domain/compenence shall not be entertained by the SECP.

DISCLAIME



Alhamra Islamic Asset Allocation Fund November 30, 2020 NAV - PKR 70.5798



Back end Load*

An Open End Scheme Shariah Compliant Islamic Asset Allocation Scheme AM1 (AM One) by PACRA (06-Oct-20)

General Information
Fund Type
Category
Asset Manager Rating
Stability Rating
Risk Profile
Launch Date
Fund Manager
Trustee

Management Fee

Front end Load *

Sharian Compliant Islamic Asset Allocation Scheme
AMI (AM One by PACIA: (06-00:120)
Not Applicable
High (Principal) at high risk)
2-May-2006
See Control Depotion of Pacific Amiliant Compliant Comp

Investment.

2% if redeemed after completion of one and a half year (18 Months) but before thre years (36 Months) from the date of initial investment.

0% if redemption after completion of three years (36 Months) from the date of initial investment.

Listing Benchmark

Pakistan Stock Exchange
KMI 30 Index and Six (6) months average deposit rates of three
(3) A rated scheduled Islamic Banks or Islamic Windows of
Conventional Banks as selected by MUIFAP on the basis of actual
proportion held by the Scheme
Forward
Man Thu (3:00 PM)
Fri (4:00 PM)
NI

Pricing Mechanism Dealing Days Cut off Timing

Selling and Marketing Expenses Charged to the Fund

*Subject to government levies

Fund Facts / Technical Information	ALHAA	
NAV per Unit (PKR)	70.5798	
Net Assets (PKR M)	2,461	
Sharpe Ratio	0.02	
Beta	0.70	
Correlation***	0.89	
Standard Deviation	0.83	
Total expense ratio with government levy** (Annualized)	5.08%	
Total expense ratio without government levy (Annualized)	4.22%	
*prospective earnings		
** This includes 0.86% representing government levy Sindh Worker's Welfare Fund and SECP fee. ***as against benchmark		

Performance Information (%)	ALHAA	Benchmark
Year to Date Return	12.89%	17.89%
Month to Date Return	2.15%	4.27%
180 Days Return	12.00%	17.58%
365 Days Return	0.14%	3.48%
Since inception	297.05%	378.16%

MTD

2,628,852

YTD

12,831,595

Returns are computed on the basis of NAV to NAV with dividends reinvested

MCBAH Shariah Supervisory Board	
Justice (Rtd.) Muhammad Taqi Usmani	Chairman
Dr. Muhammad Zubair Usmani	Member
Dr. Ejaz Ahmed Samdani	Member

Investment Objective

The objective of the fund is to provide medium to long term capital appreciation through investing in Shariah compliant investments in Pakistan and Internationally.

During the month, the fund generated a return of 2.15% against its benchmark return of

Provision against Sindh Workers' Welfare Fund's liability

ALHAA has maintained provisions against Sindh Workers' Welfare Fund's liability to the tune of Rs 13.68 million, if the same were not made the NAV per unit of ALHAA would be higher by Rs. 0.3923 and YTD return would be higher by 0.63%. For details investors are advised to read Note 8.1 of the latest Financial Statements for the quarter ended September 30, 2020 of ALHAA.

Asset Allocation (%a	ge of Total Assets)	Nov-20	Oct-20
GoP Ijara Sukuk		0.0%	0.0%
Government Backed /	Guaranteed Securities	0.0%	0.0%
Cash		10.4%	11.7%
Others including receiv	ables	0.6%	0.7%
Stocks / Equities		89.0%	87.6%

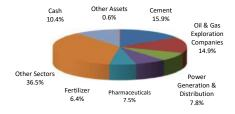
Top 10 Holdings (%age of Total Assets)		
Lucky Cement Limited	Equity	8.1%
Hub Power Company Limited	Equity	6.2%
Pakistan Petroleum Limited	Equity	5.5%
Oil & Gas Development Company Limited	Equity	5.3%
Meezan Bank Limited	Equity	5.1%
Engro Corporation Limited	Equity	4.5%
Abbott Laboratories (Pakistan) Limited	Equity	4.5%
Engro Polymer and Chemicals Limited	Equity	3.6%
Pakistan State Oil Company Limited	Equity	3.5%
Pak Elektron Limited	Equity	3.1%

Members of the Investment Committee

Muhammad Saqib Saleem	Chief Executive Officer
Muhammad Asim, CFA	Chief Investment Officer
Syed Abid Ali	Asset Class Specialist - Equities
Saad Ahmed	Asset Class Specialist - Fixed Income
Awais Abdul Sattar, CFA	Head of Research
Mohammad Aitazaz Faroogui, CFA	Senior Research Analyst

	2016	2017	2018	2019	2020
Benchmark (%)	13.53	18.07	-7.96	-19.93	0.68
ALHAA (%)	5.09	27.74	-4.06	-8.89	-0.76

Sector Allocation (%age of Total Assets)



MUFAP's Recommended Format.

DISPUTE RESOLUTION/ COMPLAINTS HANDLING:

may lodge their complaints to our investor Services Department through any of the following options where our dedicated staff is available 24/7 to provide assistance: Call at (+92-21) 11 11 ISAVE (47283), Email at info@mcbah.com, Whatsapp us at +923004362224, Chat with us through our well www.mcbah.com or Submit through our Website https://www.mcbah.com/helpdesk/. In case your complaint has not been properly redressed by us, you may lodge your complaint with SECP at the link https://sdms.secp.gov.pk/. However, please note that SECP will entertain only those complaints which were at first directly requested to be redressed by the Company and the Company has failed to redress the same. Further, the complaints that are not relevant to SECP's regulatory domain/competence shall not be entertained by the SECP

This publication is for informational purposes only and nothing herein should be construed as a solicitation, recommendation or an offer to buy or seil any fund. All investments in mutual funds are subject to market risks. The NAV based prices of units and any dividendelneturns thereon are dependent on forces and factors affecting the financial markets. These may go up or down based on market conditions. Past performance is not necessarily inducative of future results. Performance data does not include the cost incurred directly by an investor in the form of sales loads acc.



Alhamra Islamic Stock Fund November 30, 2020

NAV - PKR 10.15



General Information

Fund Type Category Asset Manager Rating Stability Rating Risk Profile Launch Date

Fund Manager

Auditor Management Fee

Front end Load*

Type TP Units:

Individual — 3%

Corporate — Nil

Type TP Units — Nil

Bachat Units (Two Years) — Nil

Type TP Units — Nil

Type TP Uni

Back-end load*

investment.
0% if redemption after completion of two (2) years from the date of initial

Type "C" Unit s -Bachat Units (Three Years):
3% if redeemed before completion of three (3) years from the date of initial

investment.

0% if redemption after completion of three (3) years from the date of initial investment.

PKR 500 Pakistan Stock Exchange KMI-30 Index Forward Monday - Friday Mon-Thu (3:00 PM) Fri (4:00 PM) Nii Min. Subscription Listing Benchmark Pricing Mechanism Dealing Days

*Subject to government levies

Fund Facts / Technical Information	ALHISF	KMI-30
NAV per Unit (PKR)	10.15	
Net Assets (PKR M)	3,228	
Net Assets excluding fund of funds (PKRM)	3,163	
Price to Earning (x)*	7.80	8.08
Dividend Yield (%)	5.71	6.61
No. of Holdings	43	30
Weighted Avg. Market Cap. (PKR Bn)	111.13	144.89
Sharpe Ratio	-0.007	-0.003
Beta	0.83	1.00
Correlation***	96.5%	
Standard Deviation	1.15	1.33
Total expense ratio with government levy** (Annualized)	5.18%	
Total expense ratio without government levy (Annualized)	4.20%	
*prospective earnings		
**This includes 0.98% representing government levy, Sindh workers' welfare fund and	SECP fee.	
*** as against benchmark		
Selling and Marketing Expenses Charged to the Fund (PKR)	MTD	YTD
	3,539,600	17,989,373

Performance Information	ALHISF	Benchmark
Year to Date Return	16.80%	20.59%
Month to Date Return	2.53%	4.44%
180 Days Return	16.37%	20.06%
365 Days Return	4.43%	5.75%
Since inception	12.90%	14.02%

[&]quot;Returns are computed on the basis of NAV to NAV with dividends reinvested"

DISPUTE RESOLUTION/ COMPLAINTS HANDLING:

	2016	2017	2018	2019	2020
Benchmark (%)	15.53	18.80	-9.59	-23.84	1.62
ALHISF(%)	3.90	29.97	-12.00	-20.22	2.36

Members of the Investment Committee	e
Muhammad Saqib Saleem	Chief Executive Officer
Mohammad Asim CFA	Chief Investment Officer
Saad Ahmed	Asset Class Specialist-Fixed Income
Syed Abid Ali	Asset Class Specialist-Equities
Awais Abdul Sattar, CFA	Head of Research
Mohammad Aitazaz Farooqui, CFA	Senior Research Analyst

Investment Objective

The objective of the Fund is to provide investors long term capital appreciation from its investment in Shariah Compliant Equity Securities.

Manager's Comment

During the month, the fund posted a return of 2.53%. Exposure in the Oil & Gas Exploration sector increased while it was decreased for the Cement scrips. Exposure in overall equities remained fairly stable and stood at ~95%. Rest of the assets were deployed in cash and cash equivalents

Provision against Sindh Workers' Welfare Fund 's Liability

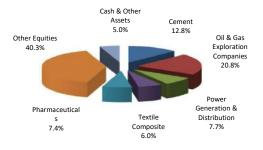
ALHISF has maintained provisions against Sindh Workers' Welfare Funds' liability to the tune of Rs.20.31 million, if the same were not made the NAV per unit of ALHISF would be higher by Rs.0.0639 and YTD return would be higher by 0.74%. For details investors are advised to read Note 8.1 of the latest Financial Statements for the period ended September 30,2020 of ALHISF.

Asset Allocation (%age of Total Assets)	Nov-20	Oct-20	
Stock / Equities	95.0%	95.8%	
Cash	0.8%	3.5%	
Others including receivables	4.2%	0.7%	
No. A service of the first of t			

Top 10 Equity Holdings (%age of Total Assets)	
Lucky Cement Limited	7.2%
Hub Power Company Limited	6.8%
Mari Petroleum Company Limited	6.2%
Pakistan Petroleum Limited	5.8%
Oil & Gas Development Company Limited	5.4%
Meezan Bank Limited	5.0%
Abbott Laboratories (Pakistan) Limited	3.5%
Pakistan Oilfields Limited	3.4%
Engro Corporation Limited	3.4%
Engro Polymer and Chemicals Limited	3.4%

MCBAH Shariah Supervisory Board	
Justice (Rtd.) Muhammad Taqi Usmani	Chairman
Dr. Muhammad Zubair Usmani	Member
Dr. Eiaz Ahmed Samdani	Member

Sector Allocation (%age of Total Asset)



MUFAP's Recommended Format.

wing options where our dedicated staff is available 24/7 to provide assistance: Call at (+92-21) 11 11 ISAVE (47283). Email at info@mcbah.com. Whatsapp us at +

www.mcbah.com or Submit through our Website https://www.mcbah.com/helodesk/. In case your complaint has not been properly redressed by us. you may lodge your complaint with SECP at the link https://sdms.secp.gov.gk/. However, please note that SECP will entertain only those complaints which were at first directly requested to be redressed by the Company and the Company has failed to redress the same. Further, the complaints that are not relevant to SECP's regulatory domain/competence shall not be entertained by the SECP.

This publication for informational purposes only and nothing herein should be construed as a solicitation, recommendation or an offer to buy or sell any fund. All investments in mutual funds are subject to market risks. The NAV based prices of units and any dividends/returns thereon are dependant on forces and factors affecting the financial markets. These may go up or down based on market conditions. Past performance is not necessarily indicative of future results.

Performance data does not include the vote incredientedly by an investor in the form of sales boasted or market on the performance is not necessarily indicative of future results.



Alhamra Islamic Active Allocation Plan-I

(An Allocation Plan of Alhamra Islamic Active Allocation Fund) November 30, 2020 NAV - PKR 92.4980



General Information

An Open End Scheme Plan Type

Category Shariah Compliant Islamic Asset Allocation Plan

Asset Manager Rating AM1 (AM One) by PACRA (06-Oct-20)

Stability Rating Not Applicable Risk Profile High (Principal at high risk)

Launch Date 29-Dec-16

Fund Manager Sved Abid Ali Trustee

MCB Financial Services Limited Auditor EY Ford Rhodes, Chartered Accountants

Management Fee 10% of accrued bank profit to be calculated on a daily basis

(Actual rate of Management Fee : 0.02%)

Front end Load* Individuals Corporate Nil

Back end Load* Nil Contingent Load* 3% Min. Subscription PKR 500

Listing Pakistan Stock Exchange

Benchmark KMI-30 Index and six (6) months average deposit rates of three (3) "A"

rated Scheduled Islamic Banks or Islamic Windows of Conventional

Banks on the basis of actual proportion held by the scheme

Pricing Mechanism Forward

Cut off Timing Mon-Thu (3:00 PM) Fri (4:00 PM)

Leverage

*Subject to government levies

Fund Facts / Technical Information ALH	IAAP- I
NAV per Unit (PKR) 9	2.4980
Net Assets (PKR M)	285
Total expense ratio with government levy** (Annualized)	0.48%
Total expense ratio without government levy (Annualized)	0.33%
**This includes 0.15% representing government levy, Sindh Workers' Welfare fund and SECP fee	

Performance Information	ALHIAAP- I	Benchmark
Year to Date Return	2.44%	1.73%
Month to Date Return	0.75%	0.58%
180 Days Return	2.89%	2.18%
365 Days Return	1.81%	-1.98%
Since inception	-2.00%	-11.04%

Returns are computed on the basis of NAV to NAV with dividends reinvested

	2017*	2018	2019	2020
Benchmark (%)	-1.34%	-5.59%	-15.39%	10.95%
ALHIAAP-I (%)	0.81%	-6.84%	-4.26%	6.40%
* From December 29, 2016 t	o June 30, 2017			

Investment Objective

Alhamra Islamic Active Allocation Plan-I is a Shari'ah Compliant Islamic Asset Allocation Plan with an objective to earn a potentially high return through active asset allocation among Shari'ah Compliant Islamic Scheme based on the Fund Manager's outlook of the asset classes.

Provision against Sindh Workers' Welfare Fund's liability

 $ALHIAAP\text{-}I\ \ has\ maintained\ provisions\ against\ \ Sindh\ Workers'\ Welfare\ Fund's\ liability\ to\ the\ tune\ of\ Rs\ 0.92$ million, if the same were not made the NAV per unit of ALHIAAP-1 would be higher by Rs. 0.2997 and YTD return would be higher by 0.33%. For details investors are advised to read Note 8.1 of the latest Financial Statements for the quarter ended September 30, 2020 of ALHIAAF.

Manager's Comment

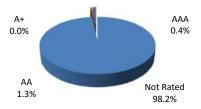
During the month, the fund posted a return of 0.75% against its benchmark return of 0.58%.

Asset Allocation (%age of Total Assets)	Nov-20	Oct-20
Others including receivables	0.1%	0.1%
Cash	1.8%	5.4%
Alhamra Islamic Income Fund	87.2%	84.2%
Alhamra Islamic Stock Fund	10.9%	10.3%

Members of the Investment Committee	
Muhammad Saqib Saleem	Chief Executive Officer
Muhammad Asim, CFA	Chief Investment Officer
Syed Abid Ali	Asset Class Specialist - Equities
Saad Ahmed	Asset Class Specialist - Fixed Income
Awais Abdul Sattar, CFA	Head of Research
Muhammad Aitazaz Farooqui, CFA	Senior Research Analyst

MCBAH Shariah Supervisory Board	
Justice (Rtd.) Muhammad Taqi Usmani	Chairman
Dr. Muhammad Zubair Usmani	Member
Dr. Ejaz Ahmed Samdani	Member

Asset Quality (%age of Total Assets)



DISPUTE RESOLUTION/ COMPLAINTS HANDLING:

MUFAP's Recommended Format.

Investors may lodge their complaints to our Investor Services Department through any of the following options where our dedicated staff is available 24/7 to provide assistance: Call at (+92-21) 11 11 ISAVE (47283), Email at info@mcbah.com, Whatsapp us at +923004362224, Chat with us through our website www.mcbah.com or Submit through our Website https://www.mcbah.com/helpdesk/. In case your complaint has not been properly redressed by us, you may lodge your complaint with SECP at the link https://sdms.secp.gov.pk/. However, please note that SECP will entertain only those complaints which were at first directly requested to be redressed by the Company and the Company has failed to redress the same. Further, the complaints that are not relevant to SECP's regulatory domain/competence shall not be entertained by the SECP.

DISCLAIMER

This publication is for informational purposes only and nothing herein should be construed as a solicitation, recommendation or an offer to buy or sell any fund. All investments in mutual funds are subject to market risks. The NAV based prices of units and any dividends/returns thereon are dependant on forces and factors affecting the financial markets. These may go up or down based on market conditions. Past performance is not necessarily indicative of future results. Performance data does not include the cost incurred directly by an investor in the form of sales loads etc



Alhamra Islamic Active Allocation Plan-II

(An Allocation Plan of Alhamra Islamic Active Allocation Fund) November 30, 2020 NAV - PKR 97.8028



General Information

An Open End Scheme Shariah Compliant Islamic Asset Allocation Plan AM1 (AM One) by PACRA (06-Oct-20)

Plan Type Category Asset Manager Rating

Stability Rating Risk Profile Not Applicable
High (Principal at high risk)

Launch Date 16-June-17 Syed Abid Ali Fund Manage

Trustee MCB Financial Services Limited Auditor

E.Y Ford Rhodes, Chartered Accountants 10% of accrued bank profit to be calculated on a daily basis Management Fee

(Actual rate of Management Fee : 0.02%)

Front end Load* Individuals Corporate

Back end Load*

Contingent Load* 3% if redeemed within twelve months from the date of Investment

1% if redeemed after twelve months and before twenty four months

from the date of Investment. Min. Subscription PKR 500

Listing Benchmark

Pakistan Stock Exchange KMI-30 Index and six (6) months average deposit rates of three (3) "A"

rated Scheduled Islamic Banks or Islamic Windows of Conventional Banks on the basis of actual proportion held by the scheme

Pricing Mechanism Forward Dealing Days Cut off Timing Monday - Friday Mon-Thu (3:00 PM)

Fri (4:00 PM)

*Subject to government levies

Fund Facts / Technical Information	ALHIAAP- II
NAV per Unit (PKR)	97.8028
Net Assets (PKR M)	151
Total expense ratio with government levy** (Annualized)	0.60%
Total expense ratio without government levy (Annualized)	0.45%
**This includes 0.15% representing government levy, Sindh Workers' Welfare fund and	d SECP fee

Performance Information (%)	ALHIAAP- II	Benchmark
Year to Date Return	2.27%	1.76%
Month to Date Return	0.96%	0.92%
180 Days Return	2.72%	2.20%
365 Days Return	5.40%	3.85%
Since inception	7.71%	1.64%
Poturns are computed on the basis of NAV	to NAV with dividons	de reinwested

Returns are computed on the basis of NAV to NAV with dividends reinvested

Absolute	2017*	2018	2019	2020
Benchmark (%)	0.10%	-1.77%	-13.51%	17.45%
ALHIAAP-II (%)	0.19%	-0.43%	-5.54%	11.77%
* From June 16, 2017 to June	30. 2017			

Investment Objective

Alhamra Islamic Active Allocation Plan-II is a Shari'ah Compliant Islamic Asset Allocation Plan with an objective to earn a potentially high return through active asset allocation among Shari'ah Compliant Islamic Scheme based on the Fund Manager's outlook of the asset classes.

Provision against Sindh Workers' Welfare Fund's liability

ALHIAAP-II has maintained provisions against Sindh Workers' Welfare Fund's liability to the tune of Rs 0.80 million, if the same were not made the NAV per unit of ALHIAAP-II would be higher by Rs. 0.5187 and YTD return would be higher by 0.54%. For details investors are advised to read Note 8.1 of the latest Financial Statements for the quarter ended September 30, 2020 of ALHIAAF.

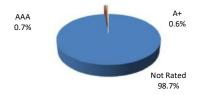
Manager's Comment

During the month, the fund posted a return of 0.96% against its benchmark return of 0.92%.

Asset Allocation (%age of Total Assets)	Nov-20	Oct-20
Cash	1.3%	7.2%
Alhamra Islamic Income Fund	76.1%	71.9%
Others including receivables	0.1%	0.0%
Alhamra Islamic Stock Fund	22.5%	20.9%

Members of the Investment Committee	
Muhammad Saqib Saleem	Chief Executive Officer
Muhammad Asim, CFA	Chief Investment Officer
Syed Abid Ali	Asset Class Specialist - Equities
Saad Ahmed	Asset Class Specialist - Fixed Income
Awais Abdul Sattar, CFA	Head of Research
Muhammad Aitazaz Farooqui, CFA	Senior Research Analyst

MCBAH Shariah Supervisory Board	
Justice (Rtd.) Muhammad Taqi Usmani	Chairman
Dr. Muhammad Zubair Usmani	Member
Dr. Ejaz Ahmed Samdani	Member
Asset Quality (%age of Total Assets)	



DISPUTE RESOLUTION/ COMPLAINTS HANDLING:

Investors may lodge their complaints to our Investor Services Department through any of the following options where our dedicated staff is available 24/7 to provide assistance: Call at (+92-21) 11 11 ISAVE (47283), Email at info@mcbah.com, Whatsapp us at +923004362224, Chat with us through our website www.mcbah.com or Submit through our Website https://www.mcbah.com/helpdesk/. In case your complaint has not been properly redressed by us, you may lodge your complaint with SECP at the link https://sdms.secp.gov.pk/. However, please note that SECP will entertain only those

complaints which were at first directly requested to be redressed by the Company and the Company has failed to redress the same. Further, the complaints that are not relevant to SECP's regulatory domain/competence shall not be entertained by the SECP.

DISCLAIMER

This publication is for informational purposes only and nothing herein should be construed as a solicitation, recommendation or an offer to buy or sell any fund. All investments in mutual funds are subject to market risks. The NAV based prices of units and any dividends/returns thereon are dependent on forces and factors affecting the financial markets. These may go up or down based on market conditions. Past performance is not necessarily indicative of future results. Performance data does not include the cost incurred directly by an investor in the form of sales



Alhamra Islamic Pension Fund

November 30, 2020



Fund Type An Open End Scheme

Islamic Voluntary Pension Scheme Category Asset Manager Rating AM1 (AM One) by PACRA (06-Oct-20)

Stability Rating Not Applicable Launch Date 15-Nov-07

Fund Manager Awais Abdul Sattar, CFA

Trustee Central Depository Company of Pakistan Limited EY Ford Rhodes, Chartered Accountants Auditor

Management Fee 1.5% p.a. 3% / 0% Front / Back end Load* Min Subscription PKR 500 Pricing Mechanism Forward Dealing Days Monday - Friday Mon-Thu (3:00 PM) **Cut off Timing** Fri (4:00 PM) Leverage Nil

*Subject to government levies

Top 10 Equity Holdings (%age of Total Assets) - Equity Sub Fund 8.6% Lucky Cement Limited **Hub Power Company Limited** 7.9% Pakistan Petroleum Limited 6.3% Oil & Gas Development Company Limited 6.1% 5.2% Mari Petroleum Company Limited Abbott Laboratories (Pakistan) Limited 5.1% Engro Corporation Limited 4.7% Meezan Bank Limited 3.9% Engro Polymer and Chemicals Limited 3.9% Pakistan State Oil Company Limited. 3.2% Porformance Information & Not Accets

Performance Information & Net Assets			ALHIPF-EQ*	ALHIPF-DT**	ALHIPF-MM*
Year to Date Return (%)			21.18%	6.06%	4.48%
Month to Date Return (%)			3.18%	5.41%	4.49%
Since inception (%)			464.26%	6.73%	5.90%
Net Assets (PKR M)			624.95	314.68	255.84
NAV (Rs. Per unit)			565.39	234.89	212.23
Returns are computed on the basis of NAV t	o NAV with	dividends	s reinvested		
	2016	2017	2018	2019	2020
ALHIPF- EQ*	14.84	33.21	-12.16	-18.97	12.12
ALHIPF - DT**	4.04	4.46	2.99	5.33	9.06
ALHIPF - MM**	2.36	3.78	3.34	6.63	8.63
* Total Return ** Annualized return					

Members of the Investment Committee	
Muhammad Saqib Saleem	Chief Executive Officer
Muhammad Asim, CFA	Chief Investment Officer
Syed Abid Ali	Asset Class Specialist - Equities
Saad Ahmed	Asset Class Specialist - Fixed Income
Awais Abdul Sattar, CFA	Head of Research
Mohammad Aitazaz Farooqui	Research Analyst
	•

Investment Objective

The investment objective of the fund is to seek steady returns with a moderate risk for investors by investing in a portfolio of equity, short medium term debt and money market instruments.

Manager's Comment

Equity sub-fund generated return of 3.18% during the month. Overall allocation in equity slightly increased.

Debt sub-fund generated an annualized return of 5.41% during the month. Exposure in cash decreased.

Money Market sub-fund generated an annualized return of 4.49% during the month. The exposure in cash decreased slightly.

Provision against Sindh Workers' Welfare Fund's liability

ALHIPF-EQ has maintained provisions against Sindh Workers' Welfare Fund's liability to the tune of Rs. 5.77 million, if the same were not made the NAV per unit would be higher by Rs5.2170 per unit and YTD return would be higher by 1.12%. For details investors are advised to read Note 8.2 of the latest Financial Statements for the quarter ended September 30, 2020 of ALHIPF.

ALHIPF-DT has maintained provisions against Sindh Workers' Welfare Fund's liability to the tune of Rs. 1.40 million, if the same were not made the NAV per unit would be higher by Rs. 1.0471 per unit and YTD return would be higher by 0.46%. For details investors are advised to read Note 8.2 of the latest Financial Statements for the quarter ended September 30, 2020 of ALHIPF.

ALHIPF-MM has maintained provisions against Sindh Workers' Welfare Fund's liability to the tune of Rs. 0.77 million, if the same were not made the NAV per unit would be higher by Rs. 0.6413 and YTD return would be higher by 0.31%. For details investors are advised to read Note 8.2 of the latest Financial Statements for the quarter ended September 30, 2020 of ALHIPF.

ALHIPF -Money Market (%age of Total Assets)	Nov-20	Oct-20
Cash	61.5%	64.7%
GoP Ijara Sukuk	15.6%	16.2%
Shariah Compliant Bank Deposits	17.5%	18.1%
Others including receivables	1.1%	1.0%
Shariah Compliant Commercial Paper	0.0%	0.0%
Sukuks	4.3%	0.0%
ALHIPF-Debt (%age of Total Assets)	Nov-20	Oct-20
Cash	21.1%	25.3%
GoP Ijara Sukuk	36.3%	37.2%
Others including receivables	1.8%	2.4%
Sukuks	16.5%	10.3%
Shariah Compliant Commercial Paper	2.2%	2.2%
Government Backed/ Guaranteed Securities	22.1%	22.6%
ALHIPF-Equity (%age of Total Assets)	Nov-20	Oct-20
Oil & Gas Exploration Companies	19.5%	17.4%
Cement	16.7%	19.7%
Power Generation & Distribution	7.9%	8.3%
Chemicals	6.6%	6.6%
Pharmaceuticals	10.1%	9.4%
Other equity sectors	37.2%	35.9%
Cash	0.7%	1.8%
Others including receivables	1.4%	0.9%

MCBAH Shariah Supervisory Board	
Justice (Rtd.) Muhammad Taqi Usmani	Chairman
Dr. Muhammad Zubair Usmani	Member
Dr. Ejaz Ahmed Samdani	Member

DISPUTE RESOLUTION/ COMPLAINTS HANDLING:

Investors may lodge their complaints to our investor Services Department through any of the following options where our dedicated staff is available 24/7 to provide assistance: Call at (+92-21) 111 SAVE (47283), Email at info@mcbah.com, Whatsapp us at +923004362224, Chat with us through our website www.mcbah.com or Submit through our Websit https://www.mcbah.com/helpdesty/, in case your complaints has not been properly redressed by us, you may lodge your complaint with SECP at the link https://sdms.secp.gov.pk/. However, please note that SECP will entertain only those complaints which were at first directly requested to be redressed by the Company and the Company has failed to redressame. Further, the complaints that are not relevant to SECP's regulatory domain/competence shall not be entertained by the SECP. ease note that SECP will entertain only those complaints which were at first directly requested to be redressed by the Company and the Company has failed to redress the

DISCLAMBARE.

This publication is for informational purposes only and nothing herein should be construed as a solicitation, recommendation or an offer to buy or sell any fund. All investments in Voluntary Pension Schemes are subject to market risks. The NAV based prices of units and any dividends/returns thereon are dependant on forces and factors affecting the financial markets. The nearly up on control of convictions of the national markets. The nearly up on the conviction of the national market is not a subject to market risks. The NAV based prices of units and any dividends/returns thereon are dependant on forces and factors affecting the financial markets. The nearly up on the national market risks. The NAV based prices of units and any dividends/returns thereon are dependant on forces and factors affecting the financial markets. The national purposes only and entire the national purposes only and entire the national purposes only and entire the national purposes of the national purposes only and entire the national purposes of the national purposes of the national purposes only and entire the national purposes of the national pu