# MONEY MATTERS



Fund Manager's Report

JULY 2017



## DEAR INVESTORS,

Assalam-o-Alaikum and greetings from your preferred Fund Manager!

Thank you for taking out your time to review our Fund Manager's report for the month of July 2017. We extend our earnest gratitude to our investors for their continuous confidence and faith in us. It is your trust which drives and motivates us to provide you with increasingly innovative products and services.

To review the Fiscal Year 2017, we will discuss the performance of the different asset classes with you in this report.

The fiscal year ended on June 2017 has remained volatile due to major economic and political developments in the country. Pakistan's inclusion in MSCI as well as the political dynamics concerning the JIT verdicts for Panama Case have caused a considerable amount of variations in the market behaviour. While the index lost 8.0% during the month of June'17, it managed to post a gain of 23.2% over the year.

Speaking of our funds, the Pakistan Stock Market Fund (PSM) posted a return of 29.5% which is 6.3% above the benchmark while Alhamra Islamic Stock Fund posted a return of 30.0%, compared to the benchmark return of 18.8%, outpacing the benchmark by a healthy 11.2%. Both of these have also beaten the PSX 100 index well and offered investors better returns than the market.

The low interest rate environment due to stable USD PKR parity and low inflationary pressure kept interest rates in the lower range returns for money markets. Hence, fixed income returns remained in the range of 6-8%.

We are also pleased to announce that according to MUFAP (Mutual Funds Association of Pakistan), the Al Hamra Islamic Income Fund is the best performing Islamic Income Fund in Pakistan over a 365 day period ended July 31, 2017.

These returns are a testament to our teams capabilities and our dedication to serve you.

Team MCB-AH has also been striving hard all year to enhance your customer experience through new services and branches. iSAVE, a completely online investment portal has been introduced to make your investment transactions seamless and much more convenient. New branches have been launched in Lahore, Peshawar and Gujrat to extend a wider horizon of accessibility to our valued customers. We have also launched a 24/7 helpline to assist you with all your investment related concerns and queries.


We hope that with these changes and additions we can continue to serve you better and our mutual trust grows stronger. For investment related queries and feel free to contact us at our 24/7 helpline 0800-622-24 or email us at info@mcbah.com to speak to our helpful support team that is always ready to help you.

Muhammad Sagib Saleem

Jari Jah

Chief Execuive Officer





#### MACRO-ENVIRONMENT REVIEW AND OUTLOOK

The first month of fiscal year 2018 began with benign inflation of 2.9% primarily driven by lower than anticipated food inflation. For full year FY18 we expect average inflation to remain well anchored between 4.25%-4.5%.

SBP in its recent monetary policy statement kept discount rate stable citing low inflationary pressures, growing demand and in their view, manageable balance of payment.

Large scale manufacturing sector has recorded growth of 5.48% for 11MFY17 with major contribution coming from automobiles, construction and consumer goods. Next year, we remain optimistic on LSM growth as work on various CPEC projects gets underway and capacity expansion of local industries come online.

Current Account remains a sour point to an otherwise rosy outlook of Pakistan's growth outlook. We have growing reservations on increasing CA deficit and depleting Foreign exchange reserves. Growing imports, falling exports, and slowing remittances are all points of concern, added to which, the political instability of the election year may hinder government's ability to raise financing for both multilateral and bilateral sources to contain deficit. FY18 will be a tough year for PKR, we foresee rising pressure on PKR/USD parity.

#### **EQUITY MARKET REVIEW AND OUTLOOK**

The new fiscal year started with heightened political uncertainty having a tumultuous effect on the stock market which remained choppy throughout the month. The outcome of Panama case provided an unexpected twist to Pakistan's story, resulting in Prime minister's disqualification. The benchmark index lost -6% by the mid of the month before recouping its losses to finish the month at 46,010 pts (down -1% MoM).

Foreigners continued to offload their positions in Pakistan, liquidating USD 37.9 million worth of equities while on the local side Insurance companies (USD 39.3 million) and Banks (USD 21 million) remained the major buyers. Average volumes decreased by  $\sim$ 31% to 175 million shares while value traded decreased by  $\sim$ 24% to PKR 9.6 billion.

Oil and Gas Exploration companies rallied by 13% due to surge in oil prices by -11% during the month. Alongside, a major announcement in the form of re-pricing of Sui field from 2001 pricing policy to 2012 pricing policy triggered a rally in Pakistan Petroleum Limited ("PPL"). On the other hand, Cements and Autos remained the major underperformers losing 7.8% and 7.5% respectively. Cement sector continued its lackluster performance mainly on the basis of disappointing dispatches(-19% YoY) in the month of June and concerns over future pricing discipline on upcoming capacity expansions of -5 Mn tons in the next 6-7 months in the Southern region. After posting an astounding return of 98% during the FY17, Autos witnessed sharp correction along with dampened sentiments due to anticipated pressure on USD-PKR parity as external account continued to deteriorate.

Going forward, we expect market to remain volatile albeit continuing its positive trajectory in the medium term as the pressure on external account mounts. After a certain currency adjustment, we expect active foreign investors to take interest in the local bourse as our market remains relatively cheap compared to its peers (25% discount to emerging market group). Alongside, Pakistan continues to remain highlighted in the international arena owing to smooth execution of CPEC projects and continued growth. Thus, we advice local investors to remain long and build exposure on any weakness.

#### MONEY MARKET REVIEW AND OUTLOOK

During the month of July 2017, yield curve of bonds moved in the upward trajectory owing to uncertainties on the political front along with increasing concerns on the external front. Huge liquidity emerged after the T-bill and PIB maturity of PKR -1.3 trillion. However due to a precarious external account, most of the activity was limited to T-bills with maturity lesser than 90 days. In the latest PIB auction, participation was limited at PKR 75 billion against a target of PKR 100 billion, out of which 3 years PIB received majority bids amounting to PKR 35 billion, whereas 5 years PIB and 10 years PIB received MKR 15 billion and 24 billion respectively. SBP accepted bids worth PKR 23.3 billion in 3 years, while it accepted PKR 10.1 and 22.1 billion in 5 year and 10 year bonds. The cutoff yields were traced at 6.4091%, 6.8961% and 7.9360% for tenor 3, 5 and 10 years respectively. In the MTB auction, the cut off was maintained for 3, 6 months and 1 year at 5.9910, 6.0109% and 6.0386% respectively. The target for the auction was set at PKR 650 billion, whereas huge participation of PKR 1.1 trillion was witnessed out of which a total of around PKR 1.091 trillion was accepted, thus utilizing a huge liquidity in the market.

On back of strong real GDP growth and low inflation, monetary policy committee kept the policy rate at 5.75%. Going forward, worsening external account will pose the biggest challenge to the economy, while the management of external flows will remain contingent on the government's capacity to fetch inflows from various sources. We believe interest rates have bottomed out and will move in the upward direction, albeit under a managed range.

# SHARI'AH COMPLIANT SCHEMES

#### Alhamra Islamic Income Fund

NAV - PKR 101.3230

(Formerly:MCB Islamic Income Fund) - July 31, 2017

#### General Information

Fund Type

Shariah Compliant (Islamic) Income Scheme Category Asset Manager Rating AM2++ (AM Two Double Plus) by PACRA (23-Jun-17)

Stability Rating AA-(f) by PACRA (12-Jul-17)

Risk Profile Iow Launch Date 20-Jun-2011

**Fund Manager** Syed Mohammad Usama Igbal

Central Depository Company of Pakistan Limited Trustee Auditor A.F.Ferguson & Co. Chartered Accountants Management Fee 10% of Gross Earnings subject to minimum

fee of 0.25% of average daily Net Assets

Front / Back end Load\* Class "A" Units:

> Individual ------- 1.5% Corporate ----- Nil Class "B" Units ----- 0% Bachat Units ----- Nil

Class "A" Units ----- 0% Back end Load\*

Class "B" Units:

1.5% on redemption in the first (1st) year from the date of investment

1.0% on redemption in the second (2nd) year

from the date of investment

0.0% on redemption after completion of two

(2) years from the date of investment

**Bachat Units:** 

3% if redeemed before completion of two vears from the date of initial investment. 0% if redemption after completion of two years from the date of initial investment Growth & Bachat Units ----- PKR 500

--- PKR 100,000 Income Units

Listing Pakistan Stock Exchange

Six (6) months average deposits rates of three (3) Benchmark A rated Scheduled Islamic Banks or Islamic windows

of Conventional Banks as selected by MUFAP

Pricing Mechanism Forward

**Dealing Days** Monday - Friday

Mon - Fri (9:00AM to 4:30 PM) **Cut off Timing** 

Leverage \*Subject to government levies

Min. Subscription

#### Investment Objective

To generate risk adjusted returns by investing in short, medium and long-term Shariah Compliant Fixed Income instruments.

#### Manager's Comment

During the month the fund generated an annualized return of 2.88% as against its benchmark return of 2.39%. The fund decreased its exposure in certificate of Modaraba to 4.4% while increased its exposure in Musharaka to 7.5% from 6.0%. Exposure in cash also decreased from 46.0% to 34.7%.

#### Fund Facts / Technical Information

NAV per Unit (PKR)	101.3230
Net Assets (PKR M)	2,167
Weighted average time to maturity (Years)	2.3
Sharpe Ratio	0.14
Correlation	9.4%
Standard Deviation	0.05
Total expense ratio with government levy**	0.10%
Total expense ratio without government levy	0.08%
**This includes 0.02% representing government levy, Sindh workers' welfare fund ar	nd SECP Fee.

#### Top Sukuk Holding (% of Total Assets)

Dubai Islamic Bank Pakistan Limited - PPTFC	6.91%
Meezan Bank Limited (22-Sep-16)	4.61%
Ghani Gases Limited (2-Feb-17)	4.28%
Engro Fertilizer Limited (9-Jul-14)	3.79%

#### Others

#### Provision against Sindh Workers' Welfare Fund's liability

ALHIIF has maintained provisions against Sindh Workers' Welfare Fund's liability to the tune of Rs 2.04 million, if the same were not made the NAV per unit of ALHIIF would be higher by Rs. 0.0954 and YTD return would be higher by 0.09%. For details investors are advised to read Note 7.2 of the latest Financial Statements for the nine months ended March 31, 2017 of ALHIIF.

#### Members of the Investment Committee

Muhammad Saqib Saleem	Chief Executive Officer
Muhammad Asim, CFA	Asset Class Specialist - Equities
Saad Ahmed	Asset Class Specialist - Fixed Income
Syed Mohammad Usama Iqbal	Fund Manager - Fixed Income Funds
Awais Abdul Sattar, CFA	Senior Research Analyst

#### MCBAH Shariah Supervisory Board

Justice (Rtd.) Muhammad Taqi Usmani	Chairman
Dr. Muhammad Zubair Usmani	Member
Dr. Ejaz Ahmed Samdani	Member

#### Asset Allocation (%age of Total Assets)

Particulars	Jul-17	Jun-17
Cash	34.7%	46.0%
GoP Ijara Sukuks	24.2%	27.4%
Sukuk	19.6%	14.9%
Certificate of Musharakah	7.5%	6.0%
Certificate of Modaraba	4.4%	5.0%
Others including receivables	0.7%	0.7%
Shariah Compliant Bank Deposits	8.9%	0.0%

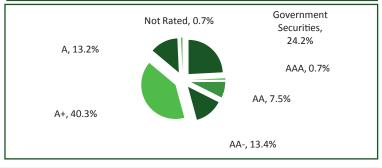
#### Performance Information (%)

Particulars	ALHIIF	Benchmark
Year to Date Return (Annualized)	2.88%	2.39%
Month to Date Return (Annualized	2.88%	2.39%
180 Days Return (Annualized)	4.89%	2.59%
365 Days Return (Annualized)	6.35%	3.13%
Since inception (CAGR)	7.55%	6.29%
Average Annual Return (Geometric Mean)	4.52%	-

#### Annualized

Particulars	2013	2014	2015	2016	2017
Benchmark (%)	6.30	6.09	6.29	4.42	3.31
ALHIIF(%)	8.90	8.38	6.55	5.05	6.49

#### Asset Quality (%age of Total Assets)





#### Alhamra Islamic Asset Allocation Fund NAV - PKR 72.8891

(Formerly:Pakistan International Element Islamic Asset Allocation Fund) - July 31, 2017





#### General Information

Category

Shariah Compliant Islamic Asset Allocation Scheme Asset Manager Rating AM2++ (AM Two Double Plus) by PACRA (23-Jun-17)

Stability Rating Not Applicable Risk Profile Moderate to High Launch Date 2-May-2006 Awais Abdul Sattar, CFA Fund Manager

Central Depository Company of Pakistan Limited Trustee Auditor EY Ford Rhodes, Chartered Accountants

Management Fee Front end Load \* 2% per annum of the average daily Net Assets of the scheme

Type A Units: Individual 3% Corporate

Type B Units: Nil

Type C Units (Bachat Units) : Nil Back end Load\* Type A Units --- NIL

3.0% for first year after investment 2.0% for second year after investment 1.0% for third year after investment

NIL for redemptions after completion of 3 years from investment Type C-Bachat Units

Bachat Units (Two Years):

3% if redeemed before completion of two years from the date of

initial investment.

0% if redemption after completion of two years from the date of

initial investment.

Bachat Units (Three Years): 3% if redeemed before completion of three years from the date

of initial investment.

0% if redemption after completion of three years from the date

of initial investment.

PKR 500

Min. Subscription

Pakistan Stock Exchange Listing

Benchmark KMI 30 Index and Six (6) months average deposit rates of three

(3) A rated scheduled Islamic Banks or Islamic Windows of Conventional Banks as selected by MUFAP on the basis of actual

proportion held by the Scheme

Pricing Mechanism

Monday - Friday Mon-Fri (9:00 AM to 4:30 PM) Dealing Days Cut off Timing

Leverage
\*Subject to government levies

#### Investment Objective

The objective of the fund is to provide medium to long term capital appreciation through investing in Shariah compliant investments in Pakistan and Internationally.

#### Manager's Comment

The fund posted a return of -0.17% as against its benchmark return of 0.59% during the month. Exposure in equities was increased to 52.00% as compared to 43.2% in the previous month while allocation in cash decreased to 38.0% from 56.1% over the same period.

#### Members of the Investment Committee

Muhammad Saqib Saleem	Chief Executive Officer
Muhammad Asim, CFA	Chief Investment Officer
Syed Abid Ali	Asset Class Specialist - Equities
Saad Ahmed	Asset Class Specialist - Fixed Income
Awais Abdul Sattar, CFA	Senior Research Analyst
Mohammad Aitazaz Farooqui	Research Analyst

#### MCBAH Shariah Supervisory Board

Justice (Rtd.) Muhammad Taqi Usmani	Chairman
Dr. Muhammad Zubair Usmani	Member
Dr. Fiaz Ahmed Samdani	Member

#### **Asset Quality -** Inclusive of equity portfolio (%age of Total Assets)



#### Others

#### Provision against Sindh Workers' Welfare Fund's liability

ALHAA has maintained provisions against Sindh Workers' Welfare Fund's liability to the tune of Rs 7.47 million, if the same were not made the NAV per unit of ALHAA would be higher by Rs. 0.3534 and YTD return would be higher by 0.48%. For details investors are advised to read Note 6.2 of the latest Financial Statements for the nine months ended March 31, 2017 of ALHAA

#### Asset Allocation (%age of Total Assets)

Particulars	Jul-17	Jun-17
Cash	38.0%	56.1%
Stock /Equities	52.0%	43.2%
Sukuk	0.1%	0.1%
Others including receivables	9.9%	0.6%

#### Performance Information (%)

Particulars			ALH	AA Benchmark			
Year to Date Return				-0.17%		0.59%	
Month to Date Return	Month to Date Return			-0.17%			0.59%
180 Days Return			-1.61%			-5.79%	
365 Days Return			20.47%			12.27%	
Since inception			304.7	3%		449.87%	
	2013	2014		2015	2016		2017
Benchmark (%)	46.60	28.51		17.47	13.5	3	18.07
ALHAA (%)	28.40	18.89		35.59	5.0	9	27.74

#### Top 10 Holdings (%age of Total Assets)

Hub Power Company Limited	Equity	6.8%
Oil and Gas Development Company Limited	Equity	4.5%
Sui Northen Gas Company Limited	Equity	3.7%
Engro Corporation Limited	Equity	3.5%
Lucky Cement Limited	Equity	3.4%
Pakistan Petroleum Limited	Equity	3.1%
Mari Petroleum Company Limited	Equity	2.4%
Pakistan Oilfields Limited	Equity	2.1%
Engro Polymer and Chemicals Limited	Equity	2.0%
D.G. Khan Cement Limited	Equity	2.0%

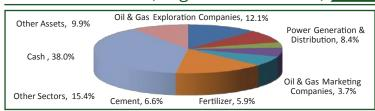
#### Fund Facts / Technical Information

Particulars	ALHAA	KMI-30
NAV per Unit (PKR)	72.8891	
Net Assets (PKR M)	1,541	
Sharpe Ratio	0.05	0.06
Beta	0.66	1.00
Correlation	83.6%	
Max draw up	502.93%	950.40%
Max draw Down	-28.91%	-39.65%
Standard Deviation	0.76	0.95
Total expense ratio with government levy**	0.31%	
Total expense ratio without government levy	0.27%	

\*\* This includes 0.04% representing government levy, Sindh workers' welfare fund and SECP Fee Branch Renovation Expense Charged to the Fund (PKR)

#### MTD YTD

#### **Sector Allocation** (%age of Total Assets)





#### **General Information**

Category Shariah Compliant Equity Scheme

AM2++ (AM Two Double Plus) by PACRA (23-Jun-17) Asset Manager Rating

Stability Rating Not Applicable Risk Profile Moderate to High

Launch Date 11-Sept-2004 (Converted into Shariah Compliant Islamic Fund

with effect from July 01,2015) Awais Abdul Sattar CFA

Fund Manager Central Depository Company of Pakistan Limited Trustee

Auditor EY Ford Rhodes, Chartered Accountants

Management Fee 2.0% p.a. Type "B" Units: Front end Load\*

Individual Corporate

Type "C" Units

Bachat Units(Two Years)--Bachat Units(Three Years)-----Nil

Back end Load\* Type "B" Units --- Nil

Type "C" Units - Bachat Units(Two Years):

3% if redeemed before completion of two (2) years

from the date of intial investment.

0% if redemption after completion of two (2) years

from the date of initial investment.

Type "C" Units - Bachat Units(Three Years):

3% if redeemed before completion of three (3) years

from the date of initial investment. 0% if redemption after completion of three (3) years

from the date of initial investment.

Min. Subscription

Listing Pakistan Stock Exchange Benchmark KMI-30 Index

Pricing Mechanism Forward Dealing Days Monday - Friday

Mon - Fri (9:00AM to 4:30 PM) Cut off Timing

Leverage

\*Subject to government levies

#### Investment Objective

The objective of the Fund is to provide investors long term capital appreciation from its investment in Shariah Compliant Equity Securities.

#### Manager's Comment

The Fund's NAV dropped by 1.7% in July 2017 compared to benchmark return of 0.7%. This underperformance was mainly on account of lower than the benchmark weight in select Oil stocks. During the month, we increased allocation towards Oil by 4.9%, mainly on account of healthy earnings growth offered by the sector coupled with resilience of crude oil prices. We also increased exposure in Power Generation sector by 2.6% to increase defensive flavor of the fund. We reduced exposure in Cements by 3.3% on account of expected demand slowdown in monsoon season. The Fund was 71.3% invested in equities on month end, while remaining in cash and others.

#### Members of the Investment Committee

Muhammad Saqib Saleem	Chief Executive Officer
Muhammad Asim, CFA	Chief Investment Officer
Saad Ahmed	Asset Class Specialist - Fixed Income
Syed Abid Ali	Asset Class Specialist - Equities
Awais Abdul Sattar, CFA	Senior Research Analyst
Mohammad Aitazaz Faroogui	Research Analyst

#### MCBAH Shariah Supervisory Board

Justice (Rtd.) Muhammad Taqi Usmani	Chairman
Dr. Muhammad Zubair Usmani	Member
Dr. Fiaz Ahmed Samdani	Memher

#### Sector Allocation (%age of Total Assets)

Cement							
Oil & Gas Exploration Companies							
Fertilizer							
Power Generation & Distribution							
Engineering							
Other Equities							
Cash & Other Assets	12.6%	15.7%	6.8%	9.4%	5.4%	21.4%	28.7%

#### Others

#### Provision against Sindh Workers' Welfare Fund's liability

ALHISF has maintained provisions against Sindh Workers' Welfare Funds' liability to the tune of Rs.8.67 million, if the same were not made the NAV per unit of ALHISF would be higher by Rs.0.0336 and YTD return would be higher by 0.27%. For details investors are advised to read Note 6.1 of the latest Financial Statements for the nine months ended March 31, 2017 of ALHISF.

#### Asset Allocation (%age of Total Assets)

Particulars	Jul-17	Jun-17
Stock / Equities	71.3%	74.2%
Cash	15.7%	25.2%
Others including receivables	13.0%	0.6%

#### Performance Information (%)

Particulars			ALH	ISF	Ве	nchmark
Year to Date Return			-1.71	%		0.72%
Month to Date Return			-1.71	%		0.72%
180 Days Return			-4.53	%		-7.20%
365 Days Return			20.16	5%		12.93%
Since inception			32.08	3%		36.11%
	2013	2014	2015	201	6	2017
Benchmark (%)	52.20	41.16	16.01	15.5	3	18.80
ALHISF(%)	32.30	31.38	19.20	3.90	)	29.97

#### Top 10 Equity Holdings (%age of Total Assets)

_		
l	Hub Power Company Limited	8.1%
l	Lucky Cement Limited	6.4%
l	Oil and Gas Development Company Limited	5.5%
l	Engro Corporation Limited	5.4%
l	Pakistan Petroleum Limited	3.5%
l	Mari Petroleum Company Limited	3.5%
l	Pakistan Oilfields Limited	3.2%
l	D.G. Khan Cement Company Limited	2.8%
l	Pak Elektron Limited	2.7%
l	Sui Northen Gas Company Limited	2.4%

#### Fund Facts / Technical Information

Particulars	ALHISF	KMI-30
NAV per Unit (PKR)	12.04	
Net Assets (PKR M)	3,104	
Price to Earning (x)*	10.64	10.80
Dividend Yield (%)	4.54	4.40
No. of Holdings	51	30
Weighted Avg. Market Cap. (PKR Bn)	109.94	178.5
Sharpe Ratio	0.03	0.04
Beta	0.76	0.00
Correlation	90.4%	
Max draw up	656.54%	785.16%
Max draw down	-60.06%	-18.89%
Standard Deviation	1.08	1.29
Total expense ratio with government levy**	0.29%	
Total expense ratio without government levy	0.29%	

\*prospective earnings \*\*This includes 0.00% representing government levy, Sindh Workers' Welfare fund and SECP fee

#### Branch Renovation Expense Charged to the Fund (PKR)

MTD	YTD
944,143	944,143



#### Alhamra Islamic Active Allocation Plan-I

(An Allocation Plan of Alhamra Active Allocation Fund) - July 31, 2017

NAV - PKR 99.5688

#### General Information

Plan Type An Open End Scheme

Category Shariah Compliant Islamic Asset Allocation Plan Asset Manager Rating AM2++ (AM Two Double Plus) by PACRA (23-Jun-17)

Stability Rating Not Applicable Moderate to High Risk Profile Launch Date 29-Dec-16 Fund Manager Sved Abid Ali

MCB Financial Services Limited Trustee

Auditor A.F. Ferguson & Co. Chartered Accountants Management Fee

1% p.a. on average annual net assets on a portion not invested in mutual funds of MCB Arif Habib Savings and

Investments Limited.

Front end Load\* Individuals 30% Corporate Nil

Back end Load\* Nil Contingent Load\* 3% Min. Subscription PKR 500

Pakistan Stock Exchange Listing

Benchmark KMI-30 Index and six (6) months average deposit rates of

three (3) "A" rated Scheduled Islamic Banks or Islamic Windows of Conventional Banks on the basis of actual

proportion held by the scheme

Pricing Mechanism

Monday - Friday Dealing Days

Cut off Timing Mon-Thurs (9:00 AM to 4:30 PM) Leverage

Nil

#### Investment Objective

Alhamra Islamic Active Allocation Plan-I is a Shari'ah Compliant Islamic Asset Allocation Plan with an objective to earn a potentially high return through active asset allocation among Shari'ah Compliant Islamic Scheme based on the Fund Manager's outlook of the asset classes.

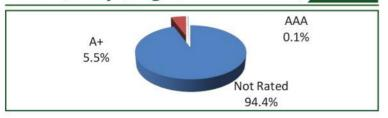
#### Manager's Comment

During the month, the fund posted a return of -0.45% against its benchmark return of 0.48%. The fund decreased its exposure in cash from 6.5% to 5.6% while increased its exposure in Alhamra Islamic Stock Fund from 54.3% to 64.1%.

#### Members of the Investment Committee

Muhammad Saqib Saleem	Chief Executive Officer
Muhammad Asim, CFA	Chief Investment Officer
Syed Abid Ali	Asset Class Specialist - Equities
Saad Ahmed	Asset Class Specialist - Fixed Income
Awais Abdul Sattar, CFA	Senior Research Analyst
Muhammad Aitazaz Farooqui	Research Analyst

#### Asset Quality (%age of Total Assets)



#### Others

#### Provision against Sindh Workers' Welfare Fund's liability

ALHIAAP-I has maintained provisions against Sindh Workers' Welfare Fund's liability to the tune of Rs 0.12 million, if the same were not made the NAV per unit of ALHIAAP-1 would be higher by Rs. 0.0076 and YTD return would be higher by 0.01%. For details investors are advised to read Note 5.1 of the latest Financial Statements for the nine months ended March 31, 2017 of ALHIAAP-I.

#### **Asset Allocation** (%age of Total Assets)

Particulars	Jul-17	Jun-17
Cash	5.6%	6.5%
Alhamra Islamic Stock Fund	64.1%	54.3%
Alhamra Islamic Income Fund	30.0%	38.8%
GoP Ijara Sukuk	0.0%	0.0%
Others including receivables	0.3%	0.4%

#### Fund Facts / Technical Information

NAV per Unit (PKR)	99.5688
Net Assets (PKR M)	1,570
Total expense ratio with government levy*	0.03%
Total expense ratio without government levy	0.02%

#### Performance Information (%)

Particulars	ALHIAAP- I	Benchmark	
Year to Date Return	-0.45%	0.48%	
Month to Date Return	-0.45%	0.48%	
180 Days Return	Days Return -1.66%		
365 Days Return	NA	NA	
Since inception	0.36%	-0.87%	
When the form of the source Control		2017	
Benchmark (%)		-1.34%	
ALHIAAP-I (%)		0.81%	

<sup>\*</sup>Subject to government levies



#### Alhamra Islamic Active Allocation Plan-II

(An Allocation Plan of Alhamra Active Allocation Fund) - July 31, 2017

NAV - PKR 100.2144

#### General Information

Plan Type An Open End Scheme

Category Shariah Compliant Islamic Asset Allocation Plan
Asset Manager Rating AM2++ (AM Two Double Plus) by PACRA (23-Jun-17)

Stability Rating Not Applicable
Risk Profile Moderate to High
Launch Date 16-June-17
Fund Manager Syed Abid Ali

Trustee MCB Financial Services Limited

Auditor A.F. Ferguson & Co. Chartered Accountants
Management Fee 1% p.a. on average annual net assets on a p

1% p.a. on average annual net assets on a portion not invested in mutual funds of MCB Arif Habib Savings and

Investments Limited

Front end Load\* Individuals 3% Corporate Nil

Back end Load\* Nil

Contingent Load\* 3% if redeemed within twelve months from the

date of Investment

1% if redeemed after twelve months and before twenty

four months from the date of Investment.

Min. Subscription PKR 500

Listing Pakistan Stock Exchange

Benchmark KMI-30 Index and six (6) months average deposit rates of

three (3) "A" rated Scheduled Islamic Banks or Islamic Windows of Conventional Banks on the basis of actual

proportion held by the scheme

Pricing Mechanism Forward
Dealing Days Monday - Friday

Cut off Timing Mon-Thurs (9:00 AM to 4:30 PM)

Leverage N

#### \*Subject to government levies

#### **Investment Objective**

Alhamra Islamic Active Allocation Plan-II is a Shari'ah Compliant Islamic Asset Allocation Plan with an objective to earn a potentially high return through active asset allocation among Shari'ah Compliant Islamic Scheme based on the Fund Manager's outlook of the asset classes.

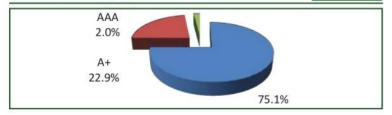
#### Manager's Comment

During the month, the fund posted a return of 0.21% against its benchmark return of 0.35%. The fund was 24.9% invested in cash and 39.8% in Alhamra Islamic Stock Fund.

#### Members of the Investment Committee

Muhammad Saqib Saleem	Chief Executive Officer
Muhammad Asim, CFA	Chief Investment Officer
Syed Abid Ali	Asset Class Specialist - Equities
Saad Ahmed	Asset Class Specialist - Fixed Income
Awais Abdul Sattar, CFA	Senior Research Analyst
Muhammad Aitazaz Farooqui	Research Analyst

#### Asset Quality (%age of Total Assets)



#### Others

#### Provision against Sindh Workers' Welfare Fund's liability

ALHIAAP-II has maintained provisions against Sindh Workers' Welfare Fund's liability to the tune of Rs 0.0106 million, if the same were not made the NAV per unit of ALHIAAP-II would be higher by Rs. 0.0062 and YTD return would be higher by 0.01%.

#### **Asset Allocation** (%age of Total Assets)

Particulars	Jul-17	Jun-17
Cash	24.9%	14.7%
Alhamra Islamic Stock Fund	39.8%	28.2%
Alhamra Islamic Income Fund	35.3%	56.8%
Others including receivables	0.0%	0.3%

#### Fund Facts / Technical Information

NAV per Unit (PKR)	100.2144
Net Assets (PKR M)	171.28
Total expense ratio with government levy*	0.07%
Total expense ratio without government levy	0.03%

\*This includes 0.04% representing government levy, Sindh Workers' Welfare fund and SECP fee

#### Performance Information (%)

Particulars	ALHIAAP- II	Benchmark	
Year to Date Return	0.21%	0.35%	
Month to Date Return	0.21%	0.35%	
180 Days Return	0.00%	0.00%	
365 Days Return	0.00%	0.00%	
Since inception	0.39%	0.45%	
	-	2017	
Benchmark (%)		0.10%	
ALHIAAP-II (%)		0.19%	

#### **Pakistan Islamic Pension Fund**

July 31, 2017



#### General Information

Fund Type An Open End Scheme

Category Islamic Voluntary Pension Scheme

Asset Manager Rating AM2++ (AM Two Double Plus) by PACRA (23-Jun-17)

Stability Rating Not Applicable
Launch Date 15-Nov-07

Fund Manager Awais Abdul Sattar, CFA

Trustee Central Depository Company of Pakistan Limited Auditor Deloitte Yousuf Adil & Co., Chartered Accountants

Management Fee 1.5% p.a.
Front / Back end Load\* 3% / 0%
Min. Subscription PKR 500
Pricing Mechanism Forward
Dealing Days Monday - Friday

Cut off Timing Mon - Fri (9:00 AM to 5:00 PM)

Leverage

#### **Investment Objective**

The investment objective of the fund is to seek steady returns with a moderate risk for investors by investing in a portfolio of equity, short medium term debt and money market instruments.

#### Manager's Comment

Equity sub-fund generated return of -1.84% during the month. Overall allocation in equity was decreased.

Debt sub-fund generated a return of -1.16% during the month. GOP Ijara Sukuk exposure was decreased.

Money Market sub-fund generated a return of 1.89% during the month. The exposure in cash was increased.

#### MCBAH Shariah Supervisory Board

Justice (Rtd.) Muhammad Taqi Usmani	Chairman
Dr. Muhammad Zubair Usmani	Member
Dr. Eiaz Ahmed Samdani	Member

#### Members of the Investment Committee

Muhammad Saqib Saleem	Chief Executive Officer	
Muhammad Asim, CFA	Chief Investment Officer	
Syed Abid Ali	Asset Class Specialist - Equities	
Saad Ahmed	Asset Class Specialist - Fixed Income	
Awais Abdul Sattar, CFA	Senior Research Analyst	
Muhammad Aitazaz Farooqui	Research Analyst	

#### **Top 10 Equity Holdings** (%age of Total Assets)

Hub Power Company Limited	9.1%
Lucky Cement Limited	6.9%
Engro Corporation Limited	6.7%
Mari Petroleum Company Limited	5.2%
Pakistan Petroleum Limited	4.7%
Oil & Gas Development Company Limited	4.4%
Pakistan Oil Fields Limited	4.1%
Pak Electron Limited	3.0%
Cherat Cement Company Limited	2.5%
International Industries Limited	2.5%

#### Others

#### Provision against Sindh Workers' Welfare Fund's liability

PIPF-EQ has maintained provisions against Sindh Workers' Welfare Fund's liability to the tune of Rs. 2.20 million, if the same were not made the NAV per unit would be higher by Rs. 2.7849 per unit and YTD return would be higher by 0.48%. For details investors are advised to read Note 8.2 of the latest Financial Statements for the nine months ended March 31, 2017 of PIPF.

PIPF-DT has maintained provisions against Sindh Workers' Welfare Fund's liability to the tune of Rs. 0.32 million, if the same were not made the NAV per unit would be higher by Rs. 0.3008 per unit and YTD return would be higher by 0.16%. For details investors are advised to read Note 8.2 of the latest Financial Statements for the nine months ended March 31, 2017 of PIPF.

PIPF-MM has maintained provisions against Sindh Workers' Welfare Fund's liability to the tune of Rs. 0.10 million, if the same were not made the NAV per unit would be higher by Rs. 0.2300 and YTD return would be higher by 0.13%. For details investors are advised to read Note 8.20f the latest Financial Statements for the nine months ended March 31, 2017 of PIPF.

#### PIPF -Money Market (%age of Total Assets)

Particulars	Jul-17	Jun-17
Cash	71.9%	51.3%
GoP Ijara Sukuk	9.6%	30.3%
Certificate of Modaraba	17.6%	17.7%
Others including receivables	0.9%	0.7%

#### PIPF -Debt (%age of Total Assets)

Particulars	Jul-17	Jun-17
Cash	17.6%	9.0%
GoP Ijara Sukuk	57.3%	68.3%
Others including receivables	0.9%	0.6%
TFCs	8.3%	6.0%
Certificate of Modaraba	15.9%	16.1%

#### PIPF -Equity (%age of Total Assets)

Particulars	Jul-17	Jun-17	
Cement	13.0%	19.2%	
Oil & Gas Exploration Companies	18.5%	15.4%	
Power Generation & Distribution	9.1%	8.6%	
Automobile Parts & Accessories	4.5%	5.0%	
Fertilizer	6.7%	6.2%	
Other equity sectors	30.1%	36.6%	
Cash	6.7%	7.9%	
Others including receivables	11.4%	1.1%	

#### Performance Information & Net Assets

Particulars		PIPF-EQ*	PIPF-DT**	PIPF-MM*	
Year to Date Return (%)			-1.84	-1.16	1.89
Month to Date Return	ı (%)		-1.84	-1.16	1.89
Since inception (%)		472.77	6.98	5.84	
Net Assets (PKR M)		452.40	205.71	73.03	
NAV (Rs. Per unit)			573.92	193.44	174.31
	2013	2014	2015	2016	2017
PIPF - EQ*	41.80	42.10	39.53	14.84	33.21
PIPF - DT**	6.80	8.22	4.76	4.04	4.46
PIPF - MM**	7.70	6.86	4.80	2.36	3.78

#### DISCLAIMER

<sup>\*</sup>Subject to government levies





### Launching Pakistan's First



We're **NOW** Here For You, Round The Clock!

0800-62224

# мсв-ан

is here to help you achieve your Investment Goals!

