

FUND **PERFORMANCE**



Fund Returns

Funds	YTD (FY 19)	(July 2017 to June 2018)	(July 2016 to June 2017)
Islamic Income Scheme			
Alhamra Islamic Income Fund	6.70%	4.96%	6.49%
Alhamra Daily Dividend Fund (Inception Date: 10-Apr-2018)	6.72%	4.97%*	n/a
Shariah Compliant Fund of Funds			
Alhamra Islamic Active Allocation Plan-I (Inception Date: 29-Dec-2016)	0.52%	-6.84%	0.81%**
Alhamra Islamic Active Allocation Plan-II (Inception Date:16-Jun-2017)	-2.59%	-0.43%	0.19***
Islamic Equity Scheme			
Alhamra Islamic Stock Fund	-11.22%	-12.00%	29.97%
Islamic Asset Allocation Scheme			
Alhamra Islamic Asset Allocation Fund	-3.73%	-4.06%	27.74%
Islamic Voluntary Pension Scheme			
Alhamra Islamic Pension Fund-Debt	5.24%	2.99%	4.46%
Alhamra Islamic Pension Fund-Money Market	5.44%	3.34%	3.78%
Alhamra Islamic Pension Fund-Equity	-9.92%	-12.16%	33.21%

Returns are computed on the basis of NAV to NAV with dividends reinvested

Annualized Returns for: Islamic Income Schemes and Alhamra Islamic Pension Fund (Debt and Money Market). Absolute Returns for: Shariah Compliant Fund of Funds, Islamic Equity, Islamic Asset Allocation Schemes, Alhamra Islamic Pension Fund-Equity.

MCB-AH believes in providing best investment experience to our investors. Please feel free to forward your complaint/query/suggestion and we will do our best to redress the same to further improve our processes For any complaint/query/suggestion, please email at mcbah.qa@mcbah.com

^{**} From December 29, 2016 to June 30, 2018

^{***} From June 16, 2017, to June 30, 2017

DEAR INVESTORS,

Thank you for taking out time to review our Fund Manager's Report for the month of December 2018. We would like to express our deepest gratitude to our investors for their support which motivates us to improve our services and deliver nothing but the absolute best.

2019 has arrived and we are pleased to announce that there are a number of activities in store for you. While you see everyone setting new goals for themselves, we reckon that it is the perfect time to upgrade yourselves with a new and better version of iSave. There are a number of enhanced features integrated into the new app experience. With a fresh look and improved functionality, it will enable you to navigate our offerings with ease. We believe in innovation and strive to provide a completely new user experience, tailored to suit the needs of each of our customers in order to further simplify their life. The upgraded app will be available soon on both iOS and android platforms. That is not it! There are more flagship projects in the pipeline, including the launch of our debit card, along with additional value-added services for our users.

With this launch, we tend to expand our digital payment services whereby you can withdraw money or make seamless payments at any retailer across the nation. The card will open a world of convenience and comfort, allowing you to conduct contactless transactions. It gets simple as now you can use a single platform to invest, save and make payments at any retailer.

Similarly, there are more such projects, which align our digital platform much closely with our brand and future offerings. With our commitment to deliver excellence to our customers, it gives us immense pleasure and pride to launch these projects. With our aim to improve every aspect of our online and offline presence, we strive to provide you with services that make a difference and complement your lifestyle. Stay tuned for more exciting updates.

If you have any query, please feel free to contact us on our 24/7 helpline at 0800-622-24. Our investor services officers are always available to serve you, round the clock. You may also visit our website mcbah.com to learn more about our products and services.

Muhammad Saqib Saleem

M. Sarifat

Chief Execuive Officer



11 10 3.0cc 4.0cc 5.0cc 6.0cc 11.0cc 13.5 13.0 12.5 12.0 11.5 11.0 10.5 9.5 9.0

MACRO-ENVIRONMENT REVIEW AND OUTLOOK

Economic uncertainty has started to fade after government has received commitments from its various allies. During the month, the government received commitment from UAE amounting to USD 3 billion in terms of Balance of Payment ("BoP") Support, while discussions are ongoing with regards to Oil Deferred Facility. Similarly, China has also committed to lend USD 2 billion for BoP support, which we believe will be enough to avert the near term external crisis.

CPI for the month of December'18 clock in at 6.17%, which will take the average CPI for 1HFY19 to 6.1%. Inflation is expected to further jack up during the 2HFY19, owing to a low base effect and lagged impact of currency adjustments. Furthermore, government is yet to adjust electricity prices as the gap between base tariff and actual cost of generation has widened significantly. We expect CPI to average 9.3% for the 2HFY19; and should the government aim to keep real interest rates in a higher trajectory, one more hike of 50 bps cannot be ruled out.

Current account deficit clocked in at USD 1.3 billion, taking the cumulative CAD for 5MFY19 to USD 6.1 billion. While the trend in general has improved drastically, it has yet to reach sustainable levels. We believe as the impact of lower crude oil prices kicks in and as exports improve on owing to pro government policies, the CAD will be brought into a sustainable range. During the month, the foreign exchange reserves declined by USD 5 million owing to debt repayments by the central bank.

As per news articles, FBR is facing a revenue shortfall in 1HFY19, owing to which government is forced to fill the gap financial gap through additional revenue measures by announcing a mini budget during the next month. It is expected that the budget will fetch additional PKR 200 billion which shall improve the overall fiscal deficit by 0.5% of GDP.

Contractionary policies, external pressures and rising gas and electricity prices have taken their toll on large scale manufacturing which posted a decline of 0.65% YoV in the first four months of FY19. Given initial plans of the ruling government some sense of policy steps can be expected, but given the precarious economic conditions, we think term measures to address twin deficits are critical. The government has cleared the air by going for an IMF program, which we believe was the need of the hour. Alongside, the government will have to address the key structural issues to tread on the path of long term sustainable economic growth.

Large Scale

(as The month of December'18 remained positive when UAE committed USD 3 billion for BOP support and second tranche, \$1 billion from a total of \$3 billion direct support package pledged by Saudi Arabia, were added to the reserves. Even after the addition of \$1 billion to the reserves foreign reserves still are dwindling at \$14.0 billion, a mere coverage of less than 2 months of imports. While talks are being held between the Mr. Khan and friendly countries, Pakistan still needs a ballout package+e of \$12 billion to bridge the financial gap caused by balance of payments crises.

The external account position kept on highlighting worrisome position for the economy, yet favorable as compared to last year. Current account witnessed a deficit of \$6.1 billion in first five months of FY19 compared to \$6.8 billion in the same period last year. Current account deficit is, however, expected to be supported by a recent decline in international oil prices.

EQUITY MARKET REVIEW AND OUTLOOK

CY18 closed itself on a negative note for the consecutive second year, as the benchmark Index KSE100 posted a loss of 8.4%. The month of Dec'18 was the worst month of the year as KSE100 retreated by 8.5%, as unexpected monetary tightening by 150 bps during the last month created a negative environment for equities. Even support of USD 3 billion by UAE could not come to rescue as overall uncertainty continued to linger towards the economy. Once again, foreign selling continued during the month with foreigners offloading USD ~28 Mn worth of equities, most of which was absorbed by Insurance Companies and Individuals who bought USD ~21/23 Mn respectively. During the month, volumes and values averaged around 135 Mn shares/ PKR 6,36 Bn, depicting a considerable decrease of ~32/~33% MoM.

Major sectors such E&Ps, Refineries, Autos, Cements and OMCs underperformed the market generating negative returns of 12.4%/11.6%/11%/10.7%/10% respectively. E&Ps took the brunt of plunge in average international oil prices by -12%. Refineries suffered due to lower throughput. Autos, Cements and OMCs followed the thematic decline due to economic slowdown. On the flip side, only Textile Composites remained in the positive territory generating a positive return of 0.4%.

We believe equity markets generally preempt the economic conditions and as such it is important to consider whether all the economic developments are priced in or not. Therefore, overall valuations and fundamentals of universe companies do play an important role. The overall strategy should tilt towards defensive sectors (E&P's, Power, Fertilizers) while sector which will benefit from changing dynamics on macro front such as rising interest rates (Commercial Banks) should be overweight. In addition to that, government's strong focus on reviving exports should provide a boost to the outlook of export oriented sectors such as Textiles & IT. Despite being negative on cyclicals, we believe there will be distressed assets and quality companies which should be looked into as they have a tendency to provide abnormal returns.

MONEY MARKET REVIEW AND OUTLOOK

SBP increased policy rate above the market expectation in last MPS announced at November 2018 end majorly owing to rising inflation, high fiscal deficit and low foreign exchange reserves. In anticipation of further monetary tightening the yield curve during the month showed an upward trajectory. Whereas, little or no activity was witnessed in the longer tenor bond market and all major activity was seen in shorter tenor T-bills. Overnight market and short term T-bill market yield witnessed an increase towards year end due to scarcity of liquidity in the market as banks were borrowing at a very attractive rate due to banking year end

Auction for fixed coupon PIB bonds was held on December 26, 2018, and market remained pessimistic towards participating in it. Total participation of PKR 24 billion was witnessed in this auction out of which 3, 5 & 10 years tenor received bids worth PKR 9.2 billion, PKR 3.35 billion & 11.4 billion respectively. Out of total Participation 19.6bn was accepted out which 6.68bn was accepted in 3 years, 1.75bn in 5 years and 11.23bn in 10 years at cut off yield of 12.25%, 12.70% & 13.15% in 3, 5 & 10 years respectively.

State Bank of Pakistan conducted Treasury bill auction on December 19, 2018. The auction had a total maturity of PKR 9 billion against which a meager participation of only PKR 27.4 billion was witnessed. Out of the total participation PKR 27.3 billion was in 3 months and PKR 95 million was in 6 months, whereas no participation was witnessed in 12 months bill. SBP accepted bids worth PKR 14.67 billion at a cut-off yield of 10.3013% in 3 months tenor whereas, bids in 6 months T-bill were rejected.

The only floater rate GoP Ijara SUKUK - 16 of PKR 117.7bn matured in Dec'18 against which SBP conducted auction of Bai Muajjal in which 72.55bn was accepted out of total participation of 76.55bn. Whereas, no fresh GoP Ijara SUKUK issued by SBP.

Coming months are quite critical as Pakistan would be taking key decisions with regards to funding sources and policy actions to fund the external account. With the new government exploring various options to manage its external account, an actual materialization of explored plans shall be critical in setting the economic direction.

Alhamra Islamic Income Fund NAV - PKR 104.5447

December 31, 2018



General Information

Fund Type Category **Asset Manager Rating** Stability Rating

An Open End Scheme Shariah Compliant (Islamic) Income Scheme AM2++ (AM Two Double Plus) by PACRA (08-Oct-18)

AA-(f) by PACRA (28-Dec-18)

Risk Profile Low 20-Jun-2011 Launch Date

Fund Manager Syed Mohammad Usama Igbal

Central Depository Company of Pakistan Limited Trustee Deloitte Yousuf Adil & Co., Chartered Accountants Auditor Management Fee 10% of Gross Earnings subject to minimum

fee of 0.25% of average daily Net Assets [Actual rate of Management Fee:1.04%]

Front end Load* Class "A" Units:

> Individual -----Corporate --Class "B" Units ----- 0% Bachat Units ----

Back end Load* Class "A" Units ----- 0%

Class "B" Units:

1.5% on redemption in the first (1st) year from the date of investment

1.0% on redemption in the second (2nd) year

from the date of investment

0.0% on redemption after completion of two (2) years from the date of investment

Bachat Units:

3% if redeemed before completion of two years from the date of initial investment. 0% if redemption after completion of two years from the date of initial investment Growth & Bachat Units ---- PKR 500

Min. Subscription Income Units -- PKR 100,000

Listing Pakistan Stock Exchange

Benchmark Six (6) months average deposits rates of three (3)

A rated Scheduled Islamic Banks or Islamic windows

of Conventional Banks as selected by MUFAP

Pricing Mechanism Forward

Monday - Friday **Dealing Days**

Cut off Timing Mon - Fri (9:00AM to 4:30 PM)

Leverage Nil *Subject to government levies

Others

Provision against Sindh Workers' Welfare Fund's liability

ALHIIF has maintained provisions against Sindh Workers Welfare Fund's Liability to the tune of Rs. 6.57 million ,if the same were not made the NAV per units of ALHIIF would be higher by Rs. 0.2127 and YTD return would be higher by 0.21% .For details investors are advised to read Note 7.1 of the latest Financial Statements for the quarter ended September 30, 2018' of ALHIIF.

Members of the Investment Committee

Muhammad Saqib Saleem	Chief Executive Officer
Muhammad Asim, CFA	Asset Class Specialist - Equities
Saad Ahmed	Asset Class Specialist - Fixed Income
Syed Mohammad Usama Iqbal	Fund Manager - Fixed Income Funds
Awais Abdul Sattar, CFA	Head of Research

MCBAH Shariah Supervisory Board

Justice (Rtd.) Muhammad Taqi Usmani	Chairman
Dr. Muhammad Zubair Usmani	Member
Dr. Ejaz Ahmed Samdani	Member

Asset Allocation (%age of Total Assets)

Particulars	Dec-18	Nov-18
Cash	52.3%	38.7%
Others including receivables	0.9%	0.6%
Shariah Compliant Commercial Papers	17.9%	28.5%
Sukuks	18.6%	32.2%
Term Deposit Receipts	10.3%	0.0%

Note: Amount invested by Fund of funds is PKR 1,611 million (49.5% of Total Assets) as of December 31, 2018.

Investment Objective

To generate risk adjusted returns by investing in short, medium and long-term Shariah Compliant Fixed Income instruments.

Manager's Comment

During the month, the fund generated a return of 8.51% against its benchmark return of 3.2 %. The fund maintained a balance between investment in Sukuks and Shariah Compliant Commercial Paper.

Fund Facts / Technical Information

NAV per Unit (PKR)	104.5447
Net Assets (PKR M)	3,226
Net Assets excluding Fund of Funds (PKR M)	1,615
Weighted average time to maturity (Days)	264
Sharpe Ratio	-0.01
Standard Deviation	0.04
Correlation***	12.26%
Total expense ratio with government levy**	0.74%
Total expense ratio without government levy	0.57%
**This includes 0.170% representing government law Sindh Workers' Wolfgre Fund and SEC	TD Foo

*This includes 0.17% representing government levy, Sindh Workers' Welfare Fund and SECP Fee.

*** as against Benchmark

Performance Information (%)

Particulars	ALHIIF	Benchmark
Year to Date Return (Annualized)	6.70	2.86
Month to Date Return (Annualized)	8.51	3.20
180 Days Return (Annualized)	6.79	2.86
365 Days Return (Annualized)	6.08	2.65
Since inception (CAGR)	7.20	5.55
Average Annual Return (Geometric Mean)	7.18	-

Returns are computed on the basis of NAV to NAV with dividends reinvested

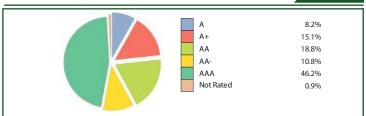
Top Sukuk Holding (% of Total Assets)

International Brands Limited (15-Nov-17)	10.5%
Aspin Pharma (Private) Limited (30-Nov-17)	6.0%
Ghani Gases Limited (2-Feb-17)	2.2%

Annualized

Particulars	2014	2015	2016	2017	2018
Benchmark (%)	6.09	6.29	4.42	3.31	2.44
ALHIIF(%)	8.38	6.55	5.05	6.49	4.96

Asset Quality (%age of Total Assets)



DISCLAIMER MUFAP's Recommended Format

Alhamra Daily Dividend Fund

NAV - PKR 100.0000



General Information

Fund Type An Open End Scheme

Category Shariah Compliant (Islamic) Income Scheme
Asset Manager Rating AM2++ (AM Two Double Plus) by PACRA (08-Oct-18)

Stability Rating AA-(f) by PACRA (31-Dec-18)

Risk Profile Low Launch Date 10-Apr-18 Fund Manager Saad Ahmed

Trustee Central Depository Company of Pakistan Limited

Auditor EY Ford Rhodes, Chartered Accountants

Management Fee 20% of the gross earnings subject to a minimum of 0.25%

of the average daily net assets and maximum of 1.5% of the average daily net assets of the scheme. [Actual rate of Management Fee: 1.56%]

December 31, 2018

Front end Load* Individuals ------ Nil Corporate ----- Nil

Back end Load* Nil
Min. Subscription PKR 500

Min. Subscription PKR 500 Listing Not Listed

Benchmark Six (6) months of average deposit rates of three (3)
A rated Scheduled Islamic Banks or Islamic window of

Conventional Banks as selected by MUFAP.

Pricing Mechanism Backward

Dealing Days Online Investment, Redemption & Conversion... Monday -

Sunday Investment, Redemption & Conversion through

Physical Form... Monday - Friday

Cut off Timing Online Investment, Redemption & Conversion...11:59:59 PM

Online Conversion of Backward Pricing Fund(s)..4:30 PM Investment,Redemption & Conversion through Physical

Form...4:30 PM

Leverage Nil
*Subject to government levies

Investment Objective

The scheme is aimed at meeting investors' short to medium term investment requirements. The scheme seeks to provide investors' a daily dividend through investment in Shariah Compliant instruments.

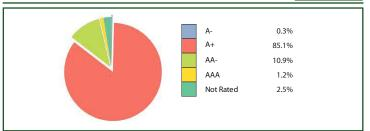
Manager's Comment

During the month, the fund posted a return of 8.83% against its benchmark return of 3.20%. The exposure in cash was decreased.

Members of the Investment Committee

Muhammad Saqib Saleem	Chief Executive Officer
Muhammad Asim, CFA	Asset Class Specialist - Equities
Saad Ahmed	Asset Class Specialist - Fixed Income
Syed Mohammad Usama Iqbal	Fund Manager Fixed Income Funds
Awais Abdul Sattar, CFA	Head of Research

Asset Quality (%age of Total Assets)



Others

Provision against Sindh Workers' Welfare Fund's liability

ALHDDF has maintained provisions against Sindh Workers Welfare Fund's Liability to the tune of Rs. 0.13 million, if the same were note the NAV per unit of ALHDDF would be higher by Rs. 0.0532 and YTD return would be higher by 0.06%. For details investors are advised to read Note 6.1 of the latest Financial Statements for the quarter ended September 30, 2018' of ALHDDF.

MCBAH Shariah Supervisory Board

Wice, an Shanan Saper vis	bory Board
Justice (Rtd.) Muhammad Taqi Usmani	Chairman
Dr. Muhammad Zubair Usmani	Member
Dr. Ejaz Ahmed Samdani	Member

Asset Allocation (%age of Total Assets)

Particulars	Dec-18	Nov-18
Others including receivables	2.4%	2.1%
Term Deposit Receipts	7.0%	0.0%
Cash	90.6%	97.9%

Fund Facts / Technical Information

NAV per Unit (PKR)	100.0000
Net Assets (PKR M)	244
WeightedAverage time to maturiy (Days)	4.9
Total expense ratio with government levy**	0.89%
Total expense ratio without government levy	0.73%
**This includes 0.16% representing government levy. Sindh Worker's Welfare Fund and SECP fee	

Performance Information (%)

Particulars	ALHDDF	Benchmark	
Year to Date Return	6.72	2.85	
Month to Date Return	8.83	3.20	
180 Days Return	6.74	2.85	
365 Days Return	-	-	
Since inception	6.23	2.70	

Returns are computed on the basis of NAV to NAV with dividends reinvested

Annualized

Particulars	2018*
Benchmark (%)	2.36%
ALHDDF(%)	4.97%

DISCLAIMER MUFAP's Recommended Format



General Information

Category Asset Manager Rating Stability Rating

Risk Profile Launch Date Fund Manager Trustee Auditor

Management Fee Front end Load

Back end Load³

Shariah Compliant Islamic Asset Allocation Scheme AM2++ (AM Two Double Plus) by PACRA (08-Oct-18) Not Applicable Moderate to High

December 31, 2018

2-May-2006 Awais Abdul Sattar, CFA

Central Depository Company of Pakistan Limited A.F.Ferguson & Co. Chartered Accountants 2% per annum of the average daily Net Assets of the scheme

Type A Units: Individual Corporate Nil

Type B Units: Nil

Type C Units (Bachat Units) : Nil Type A Units --- NIL

3.0% for first year after investment 2.0% for second year after investment 1.0% for third year after investment

NIL for redemptions after completion of 3 years from investment Type C-Bachat Units

Back end load for two years option:

3% if redeemed before completion of one year (12 Months) from

the date of initial investment.

2% if redeemed after completion of one year (12 Months) but before two years (24 Months) from the date of initial investment. 0% if redemption after completion of two years (24 Months) from the date of initial investment.

Back end load for three years option:

3% if redeemed before completion of one and a half year (18 Months) from the date of initial investment.

2% if redeemed after completion of one and a half year (18 Months) but before thre years (36 Months) from the date of initial investment.

0% if redemption after completion of three years (36 Months) from

the date of initial investment.

Min. Subscription PKR 500

Listing Benchmark

KMI 30 Index and Six (6) months average deposit rates of three (3) A rated scheduled Islamic Banks or Islamic Windows of

Conventional Banks as selected by MUFAP on the basis of actual

proportion held by the Scheme

Pricing Mechanism Forward

Monday - Friday Dealing Davs

Cut off Timing Mon-Fri (9:00 AM to 4:30 PM) Leverage

*Subject to government levies

Investment Objective

The objective of the fund is to provide medium to long term capital appreciation through investing in Shariah compliant investments in Pakistan and Internationally.

Manager's Comment

During the month, the fund generated a return of -4.57% against its benchmark return of

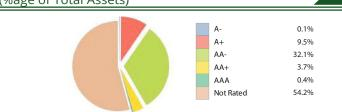
Members of the Investment Committee

Muhammad Saqib Saleem	Chief Executive Officer
Muhammad Asim, CFA	Chief Investment Officer
Syed Abid Ali	Asset Class Specialist - Equities
Saad Ahmed	Asset Class Specialist - Fixed Income
Awais Abdul Sattar, CFA	Head of Research
Mohammad Aitazaz Faroogui, CFA	Senior Research Analyst

MCBAH Shariah Supervisory Board

Justice (Rtd.) Muhammad Taqi Usmani	Chairman
Dr. Muhammad Zubair Usmani	Member
Dr. Fiaz Ahmed Samdani	Memher

Asset Quality - Inclusive of equity portfolio (%age of Total Assets)



Others

Provision against Sindh Workers' Welfare Fund's liability

ALHAA has maintained provisions against Sindh Workers Welfare Fund's Liability to the tune of Rs. 7.62 million, if the same were not made the NAV per unit of ALHAA would be higher by Rs. $0.1430\,and\,YTD\,return\,would\,be\,higher\,by\,0.20\%\,. For\,details\,investors\,are\,advised\,to\,read\,Note$ 12.1 of the latest Financial Statements for the quarter ended September 30, 2018' of ALHAA.

Asset Allocation (%age of Total Assets)

Particulars	Dec-18	Nov-18
Others including receivables	0.6%	0.7%
Stock /Equities	53.7%	50.7%
Cash	45.7%	48.6%

Performance Information (%)

Particulars	ALHAA	Benchmark
Year to Date Return	-3.73	-10.81
Month to Date Return	-4.57	-8.21
180 Days Return	-1.39	-7.53
365 Days Return	-2.78	-8.69
Since inception	274.45	348.74

Returns are computed on the basis of NAV to NAV with dividends reinvested

Particulars	2014	2015	2016	2017	2018
Benchmark (%)	28.51	17.47	13.53	18.07	-7.96
ALHAA (%)	18.89	35.59	5.09	27.74	-4.06

Top 10 Holdings (%age of Total Assets)

Oil & Gas Development Company Limited	Equity	4.8%
Engro Corporation Limited	Equity	4.0%
Pakistan Petroleum Limited	Equity	5.8%
Engro Fertilizer Limited	Equity	4.1%
Hub Power Company Limited	Equity	4.4%
Lucky Cement Limited	Equity	4.5%
Pakistan Oilfields Limited	Equity	3.4%
Sui Northern Gas Company Limited	Equity	2.6%
Meezan Bank Limited	Equity	3.2%
Engro Polymer and Chemicals Limited	Equity	4.8%

Fund Facts / Technical Information

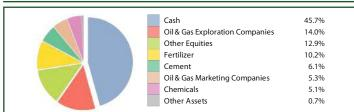
Particulars	ALHAA
NAV per Unit (PKR)	67.4363
Net Assets (PKR M)	3,595
Sharpe Ratio	0.04
Beta	0.64
Standard Deviation	0.74
Correlation***	82.14%
Total expense ratio with government levy**	1.64%
Total expense ratio without government levy	1.45%

*This includes 0.19% representing government levy, Sindh Worker's Welfare Fund and SECP fee *** as against Benchmark

Branch Renovation Expense Charged to the Fund (PKR)

MTD	YTD
1,268,197	7,653,643

Sector Allocation (%age of Total Assets)



MUFAP's Recommended Format

Alhamra Islamic Stock Fund

December 31, 2018



General Information

Fund Type

Category Shariah Compliant Equity Scheme

Asset Manager Rating AM2++ (AM Two Double Plus) by PACRA (08-Oct-18)

Stability Rating Not Applicable

Risk Profile High

Launch Date 11-Sept-2004 (Converted into Shariah Compliant Islamic Fund

with effect from July 01,2015)

Fund Manager Awais Abdul Sattar CFA

Trustee Central Depository Company of Pakistan Limited Auditor Deloitte Yousuf Adil & Co., Chartered Accountants

Management Fee 2.0% p.a. Front end Load⁹ Type "B" Units:

Individual

Corporate

Type "C" Units

Bachat Units(Two Years)-----Nil Bachat Units(Three Years)-

Type "B" Units --Back end Load*

Type "C" Units - Bachat Units(Two Years):

3% if redeemed before completion of two (2) years

3%

from the date of intial investment

0% if redemption after completion of two (2) years

from the date of initial investment.

Type "C" Units - Bachat Units(Three Years):

3% if redeemed before completion of three (3) years

from the date of initial investment.

0% if redemption after completion of three (3) years

from the date of initial investment.

Min. Subscription

Pakistan Stock Exchange

Listing Benchmark KMI-30 Index Pricing Mechanism Forward

Dealing Days Monday - Friday

Mon - Fri (9:00AM to 4:30 PM) **Cut off Timing**

Leverage

*Subject to government levies

Investment Objective

The objective of the Fund is to provide investors long term capital appreciation from its investment in Shariah Compliant Equity Securities.

Manager's Comment

The Fund's NAV dropped by 8.7% in December 2018 compared to 10.6% drop in its benchmark resulting in an outperformance of 187 basis points. During the month we decreased exposure in Fertilizers, while increasing exposure in the E&Ps and Cements. The Fund at the month end was 84% invested in equities, while remaining in cash and cash equivalent.


Performance Information

Particulars	ALHISF	Benchmark
Year to Date Return	-11.22	-13.91
Month to Date Return	-8.68	-10.55
180 Days Return	-11.22	-13.91
365 Days Return	-8.86	-10.84
Since inception	4.98	5.18

Returns are computed on the basis of NAV to NAV with dividends reinvested

Particulars	2014	2015	2016	2017	2018
Benchmark (%)	41.16	16.01	15.53	18.80	-9.59
ALHISF(%)	31.38	19.20	3.90	29.97	-12.00

Sector Allocation (%age of Total Assets)



Others |

Provision against Sindh Workers' Welfare Fund's liability

ALHISF has maintained provisions against Sindh Workers Welfare Fund's Liability to the tune of Rs. 9.95 million ,if the same were not made the NAV per unit of ALHISF would be higher by Rs. 0.0392 and YTD return would be higher by 0.36% .For details investors are advised to read Note 7.1 of the latest Financial Statements for the quarter ended September 30, 2018' of ALHISF.

Asset Allocation (%age of Total Assets)

Particulars	Dec-18	Nov-18
Stock / Equities	83.7%	85.4%
Cash	14.6%	13.7%
Others including receivables	1.7%	0.9%

Note: Amount invested by fund of funds is PKR 393 million (15.4% of Total Assets) as of December 31, 2018.

Members of the Investment Committee

Muhammad Saqib Saleem	Chief Executive Officer
Muhammad Asim, CFA	Chief Investment Officer
Saad Ahmed	Asset Class Specialist - Fixed Income
Syed Abid Ali	Asset Class Specialist - Equities
Awais Abdul Sattar, CFA	Head of Research
Mohammad Aitazaz Farooqui, CFA	Senior Research Analyst

MCBAH Shariah Supervisory Board

Justice (Rtd.) Muhammad Taqi Usmani	Chairman
Dr. Muhammad Zubair Usmani	Member
Dr. Fiaz Ahmed Samdani	Memher

Top 10 Equity Holdings (%age of Total Assets)

Pakistan Petroleum Limited	10.4%
Oil & Gas Development Company Limited	9.1%
Engro Polymer and Chemicals Limited	6.8%
Hub Power Company Limited	6.0%
Meezan Bank Limited	5.8%
Engro Fertilizer Limited	4.6%
Engro Corporation Limited	4.5%
Lucky Cement Limited	4.4%
Pakistan Oilfields Limited	4.3%
Pakistan State Oil Companylimited.	3.9%

Fund Facts / Technical Information

Particulars	ALHISF	KMI-30
NAV per Unit (PKR)	9.57	
Net Assets (PKR M)	2,426	
Net Assets excluding fund of funds(PKR M)	2,033	
Price to Earning (x)*	8.33	7.40
Dividend Yield (%)	6.24	6.8
No. of Holdings	35	30
Weighted Avg. Market Cap. (PKR Bn)	124	154
Sharpe Ratio	-0.009	-0.004
Beta	0.79	
Correlation**	93.90%	
Standard Deviation	0.95	1.13
Total expense ratio with government levy***	1.88%	
Total expense ratio without government levy	1.69%	

*prospective earnings ** as against Benchmark

**This includes 0.19% representing government levy, Sindh Worker's Welfare Fund and SECP fee

Branch Renovation Expense Charged to the Fund (PKR)

MTD	YTD
830,885	6,671,891

MUFAP's Recommended Format



Alhamra Islamic Active Allocation Plan-I

(An Allocation Plan of Alhamra Islamic Active Allocation Fund) - December 31, 2018 NAV - PKR 93.6579

General Information

Plan Type An Open End Scheme

Category Shariah Compliant Islamic Asset Allocation Plan Asset Manager Rating AM2++ (AM Two Double Plus) by PACRA (08-Oct-18)

Stability Rating Not Applicable Risk Profile Moderate to High Launch Date 29-Dec-16

Fund Manager Sved Abid Ali Trustee MCB Financial Services Limited

Auditor EY Ford Rhodes, Chartered Accountants Management Fee

1% p.a. on average annual net assets on a portion not invested in mutual funds of MCB Arif Habib Savings and

Investments Limited.

Front end Load* Individuals 3% Corporate Nil

Back end Load* Nil Contingent Load* 3% Min. Subscription PKR 500

Listing Pakistan Stock Exchange

Benchmark KMI-30 Index and six (6) months average deposit rates of

three (3) "A" rated Scheduled Islamic Banks or Islamic Windows of Conventional Banks on the basis of actual

proportion held by the scheme

Pricing Mechanism Forward **Dealing Days** Monday - Friday

Cut off Timina Mon-Thurs (9:00 AM to 4:30 PM)

Leverage Nil

*Subject to government levies

Investment Objective

Alhamra Islamic Active Allocation Plan-I is a Shariah Compliant Islamic Asset Allocation Plan with an objective to earn a potentially high return through active asset allocation among Shariah Compliant Islamic Scheme based on the Fund Manager's outlook of the asset classes.

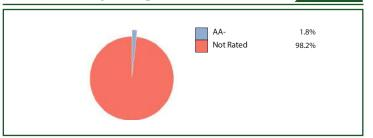
Manager's Comment

During the month, the fund posted a return of -1.72% against its benchmark return of -7.30%. The exposure in cash was decreased and exposure in Alhamra Islamic Stock F und was decreased.

Members of the Investment Committee

Muhammad Saqib Saleem	Chief Executive Officer
Muhammad Asim, CFA	Chief Investment Officer
Syed Abid Ali	Asset Class Specialist - Equities
Saad Ahmed	Asset Class Specialist - Fixed Income
Awais Abdul Sattar, CFA	Head of Research
Mohammad Aitazaz Farooqui, CFA	Senior Research Analyst

Asset Quality (%age of Total Assets)



Others

Provision against Sindh Workers' Welfare Fund's liability

ALHIAAP-I has maintained provisions against Sindh Workers Welfare Fund's Liability to the tune of Rs. 0.41 million ,if the same were not made the NAV per unit of ALHIAAP-I would be higher by Rs. 0.0283 and YTD return would be higher by 0.03% .For details investors are advised to read Note 6.1 of the latest Financial Statements for the guarter ended September 30, 2018' of ALHIAAF.

Asset Allocation (%age of Total Assets)

Particulars	Dec-18	Nov-18
Alhamra Islamic Income Fund	83.2%	20.7%
Alhamra Islamic Stock Fund	10.1%	74.4%
Others including receivables	4.8%	0.1%
Cash	1.9%	4.8%

Fund Facts / Technical Information

NAV per Unit (PKR)	93.6579
Net Assets (PKR M)	1,356
Total expense ratio with government levy*	0.3%
Total expense ratio without government levy	0.22%
*This includes 0.08% representing government levy, Sindh Worker's Welfare Fund and SECP fee	

Performance Information (%)

Particulars	ALHIAAP- I	Benchmark
Year to Date Return	0.52	-9.29
Month to Date Return	-1.72	-7.30
180 Days Return	2.46	-7.71
365 Days Return	2.06	-7.46
Since inception	-5.59	-15.50

Returns are computed on the basis of NAV to NAV with dividends reinvested

Absolute

2017*	2018
-1.34	-5.59
0.81	-6.84
	-1.34

*From December 29, 2016 to June 30, 2017.

DISCLAIMER MUFAP's Recommended Format



Alhamra Islamic Active Allocation Plan-II

(An Allocation Plan of Alhamra Islamic Active Allocation Fund) - December 31, 2018 NAV - PKR 96.7957





Plan Type An Open End Scheme

Category Shariah Compliant Islamic Asset Allocation Plan Asset Manager Rating AM2++ (AM Two Double Plus) by PACRA (08-Oct-18)

Stability Rating Not Applicable Risk Profile Moderate to High Launch Date 16-June-17

Fund Manager Sved Abid Ali

Trustee MCB Financial Services Limited Auditor EY Ford Rhodes, Chartered Accountants Management Fee

1% p.a. on average annual net assets on a portion not invested in mutual funds of MCB Arif Habib Savings and

Investments Limited

Front end Load* Individuals 3% Corporate Nil

Back end Load* Nil

Contingent Load* 3% if redeemed within twelve months from the

date of Investment

1% if redeemed after twelve months and before twenty

four months from the date of Investment.

Min. Subscription PKR 500

Listing Pakistan Stock Exchange

Benchmark KMI-30 Index and six (6) months average deposit rates of

three (3) "A" rated Scheduled Islamic Banks or Islamic Windows of Conventional Banks on the basis of actual

proportion held by the scheme

Pricing Mechanism Forward **Dealing Days** Monday - Friday

Cut off Timing Mon-Thurs (9:00 AM to 4:30 PM)

Leverage

*Subject to government levies

Investment Objective

Alhamra Islamic Active Allocation Plan-II is a Shariah Compliant Islamic Asset Allocation Plan with an objective to earn a potentially high return through active asset allocation among Shariah Compliant Islamic Scheme based on the Fund Manager's outlook of the asset classes.

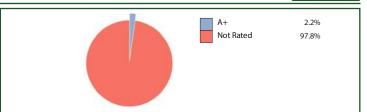
Manager's Comment

During the month, the fund posted a return of -2.89% against its benchmark return of -7.35%. The exposure in Alhamra Islamic Stock Fund was decreased.

Members of the Investment Committee

Muhammad Saqib Saleem	Chief Executive Officer
Muhammad Asim, CFA	Chief Investment Officer
Syed Abid Ali	Asset Class Specialist - Equities
Saad Ahmed	Asset Class Specialist - Fixed Income
Awais Abdul Sattar, CFA	Head of Research
Mohammad Aitazaz Farooqui, CFA	Senior Research Analyst

Asset Quality (%age of Total Assets)



Others

Provision against Sindh Workers' Welfare Fund's liability

ALHIAAP-II has maintained provisions against Sindh Workers Welfare Fund's Liability to the tune of Rs. 0.18 million ,if the same were not made the NAV per unit of ALHIAAP-II would be higher by Rs. 0.0227 and YTD return would be higher by 0.02% .For details investors are advised to read Note 6.1 of the latest Financial Statements for the guarter ended September 30, 2018' of ALHIAAF.

Asset Allocation (%age of Total Assets)

Particulars	Dec-18	Nov-18	
Cash	2.3%	2.3%	
Alhamra Islamic Stock Fund	34.0%	74.4%	
Alhamra Islamic Income Fund	63.7%	23.3%	

Fund Facts / Technical Information

NAV per Unit (PKR)	96.7957
Net Assets (PKR M)	750
Total expense ratio with government levy*	0.19%
Total expense ratio without government levy	0.12%

^{*}This includes 0.07% representing government levy, Sindh Worker's Welfare Fund and SECP fee

Performance Information (%)

Particulars	ALHIAAP- II	Benchmark	
Year to Date Return	-2.59	-9.16	
Month to Date Return	-2.89	-7.35	
180 Days Return	-0.68	-7.53	
365 Days Return	-1.64	-8.27	
Since inception	-2.83	-10.67	

Returns are computed on the basis of NAV to NAV with dividends reinvested

Absolute

Particulars	2017*	2018
Benchmark (%)	0.10	-1.77
ALHIAAP-II (%)	0.19	-0.43
*From June 16, 2017 to June 20, 2017		

DISCLAIMER MUFAP's Recommended Format



Alhamra Islamic Pension Fund

December 31, 2018



General Information

Fund Type An Open End Scheme

Category Islamic Voluntary Pension Scheme

Asset Manager Rating AM2++ (AM Two Double Plus) by PACRA (08-Oct-18)

Stability Rating Not Applicable Launch Date 15-Nov-07

Fund Manager Awais Abdul Sattar, CFA

Trustee Central Depository Company of Pakistan Limited

Auditor EY Ford Rhodes, Chartered Accountants

Management Fee 1.5% p.a.
Front / Back end Load* 3% / 0%
Min. Subscription PKR 500
Pricing Mechanism Forward
Dealing Days

Dealing Days Monday - Friday
Cut off Timing Mon - Fri (9:00 AM to 5:00 PM)

Leverage N

*Subject to government levies

Investment Objective

The investment objective of the fund is to seek steady returns with a moderate risk for investors by investing in a portfolio of equity, short medium term debt and money market instruments.

Manager's Comment

Equity sub-fund generated return of -7.73% during the month. Overall allocation in equity was slightly decreased.

Debt sub-fu nd generated a return of 7.99% during the month. GOP Ijara Sukuk exposure was decreased.

Money Mar ket sub-fund generated a return of 7.50% during the month. The exposure in cash was increased.

MCBAH Shariah Supervisory Board

Justice (Rtd.) Muhammad Taqi Usmani	Chairman
Dr. Muhammad Zubair Usmani	Member
Dr. Ejaz Ahmed Samdani	Member

Members of the Investment Committee

Muhammad Saqib Saleem	Chief Executive Officer		
Muhammad Asim, CFA	Chief Investment Officer		
Syed Abid Ali	Asset Class Specialist - Equities		
Saad Ahmed	Asset Class Specialist - Fixed Income		
Awais Abdul Sattar, CFA	Head of Research		
Muhammad Aitazaz Faroogui, CFA	Senior Research Analyst		

Top 10 Equity Holdings (%age of Total Assets)-Equity Sub Fund

Hub Power Company Limited	7.7%
Engro Fertilizer Limited	7.6%
Pakistan Petroleum Limited	7.4%
Oil & Gas Development Company Limited	6.6%
Engro Corporation Limited	5.7%
Pakistan Oilfields Limited	5.5%
Engro Polymer and Chemicals Limited	5.2%
Lucky Cement Limited	4.8%
Sui Northern Gas Company Limited	4.1%
Systems Limited	4.0%

Others

Provision against Sindh Workers' Welfare Fund's liability

ALHIPF-DT has maintained provisions against Sindh Workers Welfare Fund's Liability to the tune of Rs. 0.59 million, if the same were not made the NAV per unit would be higher by Rs. 0.4853 per unit and YTD return would be higher by 0.24%. For details investors are advised to read Note 8.2 of the latest Financial Statements for the quarter ended September 30, 2018' of ALHIPF.

ALHIPF-EQ has maintained provisions against Sindh Workers Welfare Fund's Liability to the tune of Rs. 2.35 million, if the same were not made the NAV per unit would be higher by Rs. 2.4323 per unit and YTD return would be higher by 0.47%. For details investors are advised to read Note 8.2 of the latest Financial Statements for the quarter ended September 30, 2018' of ALHIPF.

ALHIPF-MM has maintained provisions against Sindh Workers Welfare Fund's Liability to the tune of Rs. 0.21 million, if the same were not made the NAV per unit would be higher by Rs. 0.3973 per unit and YTD return would be higher by 0.22%. For details investors are advised to read Note 8.2 of the latest Financial Statements for the quarter ended September 30, 2018' of ALHIPF.

ALHIPF -Money Market (%age of Total Assets)

Particulars	Dec-18	Nov-18
Cash	93.2%	16.3%
Others including receivables	0.7%	2.5%
Commercial Paper	4.0%	4.1%
GoP Ijara Sukuk	2.1%	77.1%

ALHIPF -Debt (%age of Total Assets)

Particulars	Dec-18	Nov-18
Sukuk	10.2%	10.4%
Cash	47.0%	26.1%
Others including receivables	1.4%	2.0%
Commercial Paper	7.8%	7.9%
GoP Ijara Sukuk	33.6%	53.6%

ALHIPF -Equity (%age of Total Assets)

Particulars	Dec-18	Nov-18	
Other equity sectors	31.4%	31.6%	
Fertilizer	13.3%	13.5%	
Power Generation & Distribution	7.7%	7.1%	
Cement	8.6%	9.1%	
Oil & Gas Exploration Companies	22.5%	20.5%	
Cash	6.8%	8.4%	
Others including receivables	1.2%	1.2%	
Oil & Gas Marketing Companies	8.5%	8.6%	

Performance Information & Net Assets

Particulars	ALHIPF-EQ*	ALHIPF-DT**	ALHIPF-MM**
Year to Date Return (%)	-9.92	5.24	5.44
Month to Date Return (%)	-7.73	7.99	7.50
Since inception (%)	361.72	6.61	5.63
Net Assets (PKR M)	447.11	250.92	96.56
NAV (Rs. Per unit)	462.64	204.68	184.77

Returns are computed on the basis of NAV to NAV with dividends reinvested

Particulars	2014	2015	2016	2017	2018
ALHIPF - EQ*	42.10	39.53	14.84	33.21	-12.16
ALHIPF - DT**	8.22	4.76	4.04	4.46	2.99
ALHIPF - MM**	6.86	4.80	2.36	3.78	3.34
*T-+-I D-+	** * !				


DISCLAIMER MUFAP's Recommended Format

#GoDigital



Powered by





iSave is an online savings platform that helps you plan, start and manage your savings with minutes, helping you achieve your goals and plans!

#SavingsZarooriHai







Download iSave App Now





